FY 2025 General Fund Analysis and Treasurer's Monthly Reports March 17, 2025



For the Month Ending February 28, 2025

Prepared by: Karen Ervin Treasurer/CFO

SECTION I

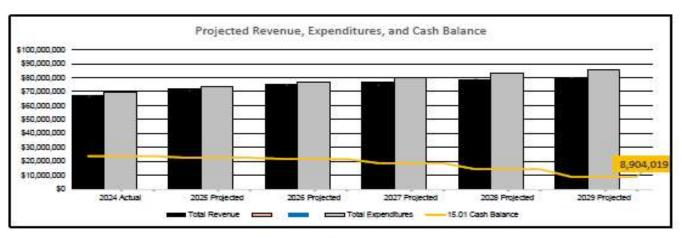
Five Year Forecast (November 30, 2024) General Fund Variance Analysis: Cash, Revenue, & Expenditure



Five-Year Forecast (FY 2025 - FY 2029)

LEBANON CITY SCHOOL DISTRICT - WARREN COUNTY

November, 2024 Forecast Summary Lebenon City School District



Note: Cash balance (Line 7.020) plus any existing levy modeled as renewed or new during the forecast.

inancial Forecast	Fiscal Year 2025	Fiscal Year 2026	Fiscal Year 2027	Fiscal Year 2028	Fiscal Year 2029
Beginning Balance (Line 7.010) Plus Renewal/New Levies Modeled	23,839,590	22,744,202	21,817,682	18,785,567	14,510,651
+ Revenue	72,109,083	75,539,192	76,827,196	78,707,214	80,350,926
+ Proposed Renew/Replacement Levies	I HARRISH AND		100000000000000000000000000000000000000		50:00000000000000000000000000000000000
+ Proposed New Levies	\$3	20	27	25	28
- Expenditures	(73,204,471)	(75,465,712)	(79,859,311)	(82,982,130)	(85,957,558)
= Revenue Surplus or Deficit	(1,095,388)	(926,520)	(3,032,115)	(4,274,915)	(5,606,632
Line 7.020 Ending Balance with renewal/new levies	22,744,202	21,817,682	18,785,567	14,510,651	8,904,019

Analysis Without Renewal Levies Included:					
Revenue Surplus or Deficit w/o Levies	(1,095,388)	(926,520)	(3,032,115)	(4.274.915)	(5,606,632)
Ending Balance w/o Levies	22,744,202	21,817,682	18,785,567	14,510,651	8,904,019

In FY 2025 a revenue shortfall is expected. This means that expenditures are expected to be greater than revenue by \$1,095,388 in FY 2025. By the last year of the forecast, FY 2029, the district is expected to have a revenue shortfall where expenditures are projected to be greater than revenue by \$5,606,632. The district would need to out its FY 2029 projected expenses by 6.52% in order to balance its budget without additional revenue.

The district's cash balance is positive at year-end in FY 2025 and is projected to worsen by FY 2029. A worsening cash balance can erode the district's financial stability over time.

Ohio adopted the Fair School Funding Plan (FSFP) in FY 2022. The plan was continued with increasing phase-in of the formula results. In FY 2024 the per pupil base cost caclulations were updated from FY 2018 cost data to FY 2022. For Lebanon City School District the calculated Base Cost total is \$40,421,281 in FY 2024. The state's share of the calculated Base Cost total is \$7,832,143 or \$1,650 per pupil.

COMPARISON OF CASH BALANCES February 28, 2025

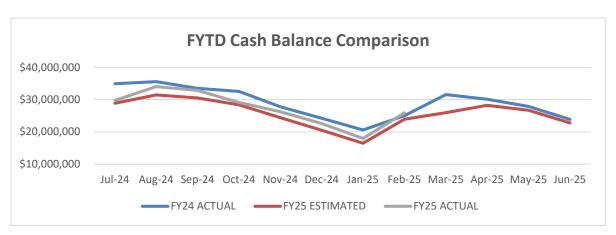
Actual Cash Balance	\$25,920,418
Estimated Cash Balance	\$23,919,776
Variance From Estimate OVER	\$2,000,642
Percent Variance From Estimate OVER	8.36%
Previous Year Cash Balance	\$25,024,211
Current Encumbrances	\$3,100,144
Current Unencumbered Cash Balance	\$22,820,274
Current Days of Operating Cash (based on Unencumbered Cash Balance	re) 113.78
Estimated Fiscal Year End Days of Operating Cash	113.40
Minimum General Fund Cash Balance Threshold per Fiscal Policy	36.50

DESCRIPTION: General Fund cash balance as projected on 5-year financial forecast. Actual cash balance to determine number of days of operating cash.

120.00

COMMENTS: Cash balance is trending higher than the forecast. This is primarily related to personnel costs, including benefits.

Future Goal for General Fund Cash Balance per Fiscal Policy



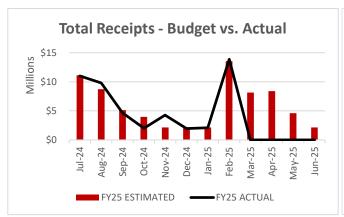
COMPARISON OF TOTAL RECEIPTS

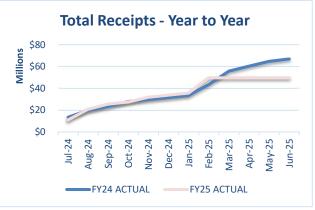
February 28, 2025

		Monthly		Fiscal Year 2025 Year-to-Date
Actual Receipts		\$13,869,803		\$49,603,842
Estimated Receipts		\$13,530,396		\$48,883,171
Variance From Estimate	OVER	\$339,407	OVER	\$720,671
Variance From Estimate	OVER	2.51%	OVER	1.47%
Actual Prior Year		\$9,858,906		\$43,354,212
Total Fiscal Year 2025 Estir	nate			\$72,109,084
Percent Of Total Estimate F	Received			68.79%
Percent Of Budget Year Co	mpleted	8	month(s)	66.67%

DESCRIPTION: This category consists of all General Fund revenues contained within this report.

COMMENTS: Total receipts are trending in line with the forecast.





COMPARISON OF LOCAL TAXES

February 28, 2025

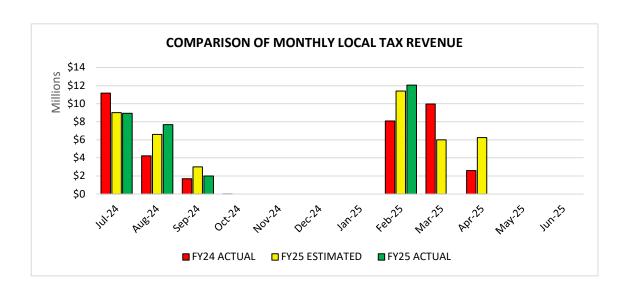
		Monthly		Fiscal Year 2025 Year-to-Date
Actual Tax Receipts		\$12,062,000		\$30,690,764
,				
Estimated Tax Receipts		\$11,400,000		\$30,000,000
Variance From Estimate	OVER	\$662,000	OVER	\$690,764
Variance From Estimate	OVER	5.81%	OVER	2.30%
Actual Prior Year		\$8,078,000		\$25,175,646
Total Fiscal Year 2025 Estir	mate			\$42,249,431
Percent Of Total Estimate F	Received			72.64%
Percent Of Budget Year Co	mpleted	8 n	nonth(s)	66.67%

DESCRIPTION: This category consists of real and personal property taxes. Real property taxes are received

in September and April with advances being available the two months prior to settlement.

Personal Property taxes are received in October and June.

COMMENTS: Total receipts are trending in line with the forecast.



COMPARISON OF STATE ROLLBACK

February 28, 2025

		Monthly			Fiscal Year 2025 Year-to-Date
Actual State Receipts			\$0		\$1,933,416
Estimated State Receipts		•	\$0		\$1,840,000
Variance From Estimate	OVER		\$0	OVER	\$93,416
Variance From Estimate	OVER	#DIV/0!		OVER	5.08%
Actual Prior Year			ΦO		¢4 000 746
Actual Prior Year			\$0		\$1,882,716
Total Fiscal Year 2025 Estimate					\$4,294,893
Percent Of Total Estimate Received					45.02%
Percent Of Budget Year Completed			8 n	nonth(s)	66.67%

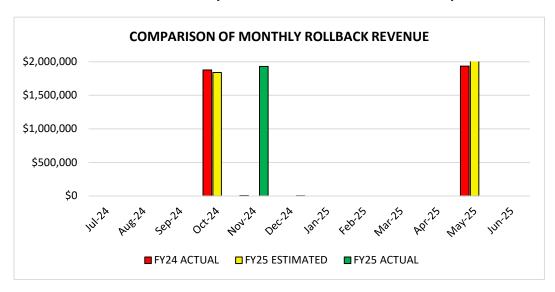
DESCRIPTION: This category consists of homestead/rollback and \$10,000 exemptions received once

for the \$10,000 exemption. Rollback is paid by the State of Ohio around November

and May.

COMMENTS:

Total receipts are trending higher than the forecast. The State payment was more than we received last year, so more than the estimate for this year.



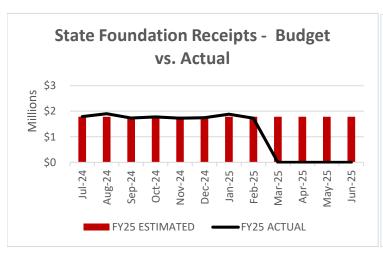
COMPARISON OF STATE FOUNDATION

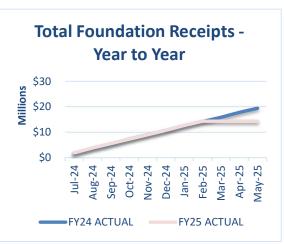
February 28, 2025

		Monthly		Fiscal Year 2025 Year-to-Date
Actual State Receipts		\$1,724,337		\$14,276,226
Estimated State Receipts		\$1,779,827		\$14,238,616
Variance From Estimate	UNDER	(\$55,490)	OVER	\$37,610
Variance From Estimate	UNDER	-3.12%	OVER	0.26%
Actual Prior Year		\$1,670,052		\$14,117,586
,,,,,,,,,,,,,,,,,,,,,,,,,,,,,,,,,,,,,,,		V 1,010,002		4 , ,
Total Fiscal Year 2025 Estimate				\$21,357,928
Percent Of Total Estimate Received				66.84%
Percent Of Budget Year Comple	ted	8	month(s)	66.67%

DESCRIPTION: This category consists of unrestricted and restricted state aid.

COMMENTS: Total receipts are trending in line with the forecast.





COMPARISON OF OTHER REVENUES

February 28, 2025

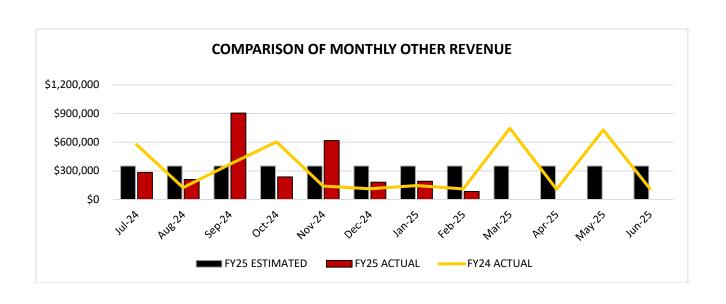
		Monthly		Fiscal Year 2025 Year-to-Date
Actual Other Receipts		\$83,466		\$2,703,436
Estimated Other Receipts		\$350,569		\$2,804,555
Variance From Estimate	UNDER	(\$267,103)	UNDER	(\$101,119)
Variance From Estimate	UNDER	-76.19%	UNDER	-3.61%
Actual Drian Vacu		\$440.054		¢2.470.264
Actual Prior Year		\$110,854		\$2,178,264
Total Fiscal Year 2025 Estimate				\$4,206,832
Percent Of Total Estimate Received				64.26%
Percent Of Budget Year Complete	ed	8	month(s)	66.67%

DESCRIPTION: This category consists of advances-in, transfers-in, notes received, other state sources,

tuition, rent, sale of assets, and other miscellaneous revenues.

COMMENTS: Total receipts are trending less than the forecast. This may be due to the delay in

payment of state funds. We will monitor over the upcoming months.



COMPARISON OF TOTAL EXPENDITURES

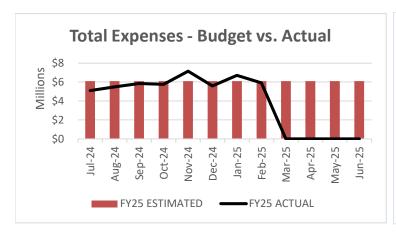
February 28, 2025

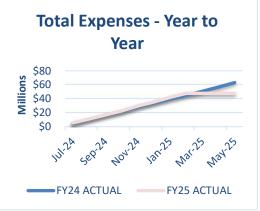
		Monthly		Fiscal Year 2025 Year-to-Date
Actual Expenditures		\$5,906,755		\$47,523,013
Estimated Expenditures		\$6,100,373		\$48,802,984
Variance From Estimate	UNDER	(\$193,618)	UNDER	(\$1,279,971)
Variance From Estimate	UNDER	-3.17%	UNDER	-2.62%
Actual Prior Year		\$5,427,099		\$44,549,539
Actual Filol Teal		ψ3,421,099		Ψ44,048,008
Total Fiscal Year 2025 Estim	ate			\$73,204,471
Percent Of Total Estimate Sp	ent			64.92%
Percent Of Budget Year Com	pleted	8	month(s)	66.67%

DESCRIPTION: This category consists of all expenditures contained within this report.

COMMENTS:

FYTD expenditures are trending less than the forecast. We modified the five-year forecast to reflect decreased costs for the insurance renewal that will start occurring in December.





COMPARISON OF WAGE EXPENDITURES

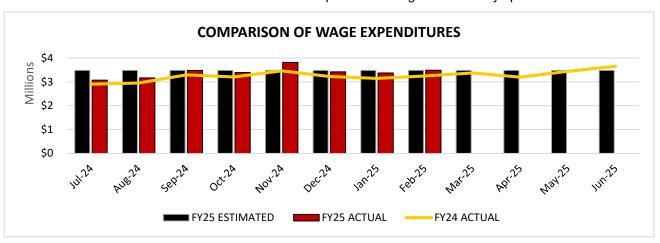
February 28, 2025

		Monthly		Fiscal Year 2025 Year-to-Date
Actual Wage Expenditures		\$3,488,215		\$27,223,169
Estimated Wage Expenditures		\$3,479,143		\$27,833,144
Variance From Estimate	OVER	\$9,072	UNDER	(\$609,975)
Variance From Estimate	OVER	0.26%	UNDER	-2.19%
Actual Prior Year		\$3,244,129		\$25,429,858
Total Fiscal Year 2025 Estimate				\$41,749,710
Percent Of Total Estimate Spent				65.21%
Percent Of Budget Year Comple	ted	8 r	month(s)	66.67%
Percent of Wage Expenditures to	Revenues			54.88%
Percent of Wage Expenditures to Total Expenditures				57.28%
Total Percent of Wages & Fringe	res		80.34%	

DESCRIPTION: This category consists of regular wages, substitute wages, and supplementals, etc.

COMMENTS:

FYTD expenditures are trending less than the forecast. In reviewing the five-year forecast, we believe the projection reflects current cash flows, so we will continue to monitor this trend to determine potential changes for the May update.



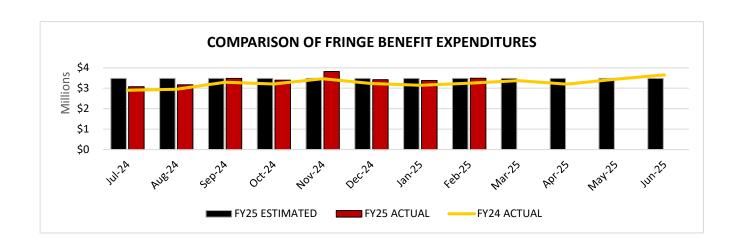
COMPARISON OF FRINGE BENEFIT EXPENDITURES

February 28, 2025

		Monthly		Fiscal Year 2025 Year-to-Date
Actual Fringe Benefit Expenditor	ures	\$1,341,854		\$10,957,142
Estimated Fringe Benefit Expenditures		\$1,365,096		\$10,920,768
Variance From Estimate	UNDER	(\$23,242)	OVER	\$36,374
Variance From Estimate	UNDER	-1.70%	OVER	0.33%
Actual Prior Year		\$1,277,009		\$10,521,422
Total Fiscal Year 2025 Estimat	е			\$16,381,146
Percent Of Total Estimate Spe	nt			66.89%
Percent Of Budget Year Comp	leted	8 1	month(s)	66.67%
Percent of Fringe Benefits to R Total Percent of Wages & Fring			22.09% 76.97%	
Percent of Fringe Benefits to T	;		23.06%	
Total Percent of Wages & Fring	res		80.34%	

DESCRIPTION: This category consists of employee insurance programs, retirement, Medicare, etc.

COMMENTS: FYTD expenditures are trending in line with the forecast.



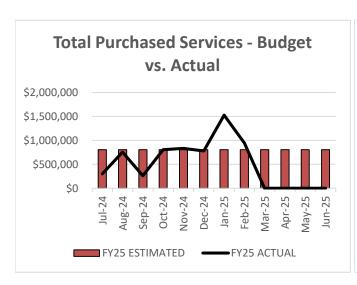
COMPARISON OF PURCHASED SERVICE EXPENDITURES February 28, 2025

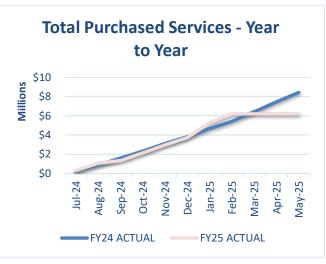
		Monthly		Fiscal Year 2025 Year-to-Date
Actual Service Expenditures		\$940,624		\$6,197,586
Estimated Service Expenditures		\$804,238		\$6,433,904
Variance From Estimate	OVER	\$136,386	UNDER	(\$236,318)
Variance From Estimate	OVER	16.96%	UNDER	-3.67%
Actual Prior Year		\$751,187		\$5,410,997
Total Fiscal Year 2025 Estimate				\$9,650,851
Percent Of Total Estimate Spent				64.22%
Percent Of Budget Year Completed		8	month(s)	66.67%

DESCRIPTION: This category consists of contract services, utilities, lease purchase costs, repairs, etc.

COMMENTS:

FYTD expenditures are trending less than the forecast. We will continue to monitor these expenses though we anticipate that this is a timing issue with need for services. We will update the May forecast if needed.





COMPARISON OF SUPPLIES & MATERIAL EXPENDITURES February 28, 2025

		Monthly		Fiscal Year 2025 Year-to-Date
Actual Material Expenditures		\$110,159		\$1,862,231
Estimated Material Expenditures		\$265,570		\$2,124,560
Variance From Estimate	UNDER	(\$155,411)	UNDER	(\$262,329)
Variance From Estimate	UNDER	-58.52%	UNDER	-12.35%
Actual Prior Year		\$148,118		\$1,725,844
Total Fiscal Year 2025 Estimate				\$3,186,844
Percent Of Total Estimate Spent				58.43%
Percent Of Budget Year Completed		8 :	month(s)	66.67%

DESCRIPTION: This category consists of office supplies and instructional supplies.

COMMENTS:

FYTD expenditures are trending lower than the forecast. Spending was up in the previous month, but down this month. This flucuation is based on the needs of the district.

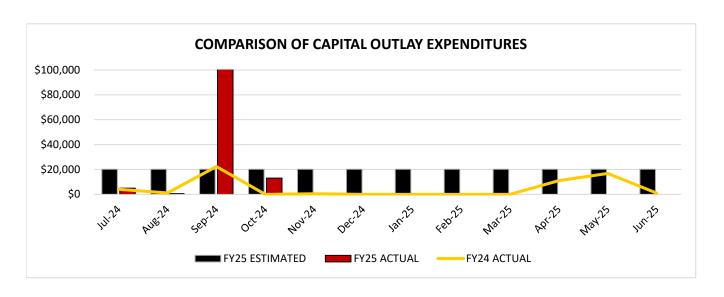


COMPARISON OF EQUIPMENT & CAPITAL EXPENDITURES February 28, 2025

		Monthly		Fiscal Year 2025 Year-to-Date
Actual Equipment Expenditures		\$0		\$147,092
Estimated Equipment Expenditures		\$20,053		\$160,424
Variance From Estimate	UNDER	(\$20,053)	UNDER	(\$13,332)
Variance From Estimate	UNDER	-100.00%	UNDER	-8.31%
Asharl Drive Value		# 0		Ф 27.005
Actual Prior Year		\$0		\$27,885
Total Fiscal Year 2025 Estimate				\$240,640
Percent Of Total Estimate Spent				61.13%
Percent Of Budget Year Completed		8	month(s)	66.67%

DESCRIPTION: This category consists of new and replacement equipment, and capital outlay.

COMMENTS: FYTD expenditures are trending less than the forecast. Capital expenditures are dependent upon need, so costs tend to be inconsistent throughout the year.



COMPARISON OF ALL OTHER EXPENDITURES

February 28, 2025

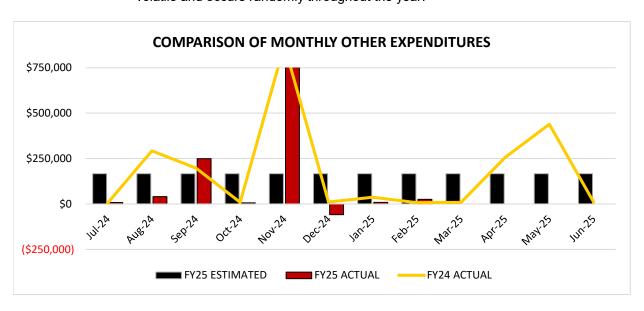
		Monthly		Fiscal Year 2025 Year-to-Date
Actual Other Expenditures		\$25,903		\$1,135,794
Estimated Other Expenditures		\$166,273		\$1,330,184
Variance From Estimate	UNDER	(\$140,370)	UNDER	(\$194,390)
Variance From Estimate	UNDER	-84.42%	UNDER	-14.61%
Actual Prior Year		\$6,655		\$1,433,532
Total Fiscal Year 2025 Estimat	е			\$1,995,280
Percent Of Total Estimate Spe	nt			56.92%
Percent Of Budget Year Comp	leted	8 1	month(s)	66.67%

DESCRIPTION: This category consists of advances, transfers, contingencies, auditor/treasurer fees,

county board deductions, etc.

COMMENTS: FYTD expenditures are trending less than the forecast. This expenditure group is

volatile and occurs randomly throughout the year.



SECTION II

Fiscal Policy



LEBANON CITY SCHOOL DISTRICT

Fiscal Policy



1. Structurally Balanced Budget

The annual Operating Budget will be structurally balanced throughout the budget process. Recurring revenues will equal or exceed recurring expenditures in both the proposed and adopted Operating Budgets. If a structural imbalance occurs, a plan will be developed by the Superintendent and Treasurer to bring the budget back into structural balance.

2. Report on How the Budget Is Balanced

The District Superintendent and Treasurer shall report to the Board on how the budget is balanced with a concise narrative, and if the budget is not in balance, the Superintendent and Treasurer will clearly delineate why and present a plan of options for corrective action within 90 days of the initial report.

3. General Fund Balance

The District shall maintain a General Fund Balance as follows:

- An unencumbered operating reserve equivalent to 10% (36.5 days of operating cash) or more of the General Fund's annual expenditure budget at fiscal year-end.
- The District will also only expend up to 100% of the District's annual available resources minus the prior year's reserve without board approval until an unencumbered operating reserve of 20% is met.

4. Use of One-Time Resources

Once the General Fund budget is brought into structural balance, one-time resources such as proceeds from asset sales, debt refinancing, one-time grants, revenue windfalls, budget savings, and similar non-recurring revenues shall not be used for current or new operating expenses. Appropriate uses of one-time resources include establishing and rebuilding emergency and operating reserves, early retirement of debt, capital expenditures and other non-recurring expenditures.

5. Accounting and Financial Reporting

The District will conform to generally accepted accounting principles as promulgated by Government Account Standards Board (GASB) and the Government Finance Officers Association (GFOA). Reporting will include the following:

- Interim Financial Reports: The Treasurer will prepare monthly financial reports for the Board of Education that analyze and evaluate the District's financial performance based upon the District's spending plan which is a month by month breakdown of anticipated revenues and expenditures for the entire fiscal year.
- Red Flag Exceptions: The Treasurer shall advise the Board of Education of significant negative or positive financial information as soon as he or she becomes aware of it and assesses the impact of the financial information on the District's financial situation.

6. Grants

District Staff will identify, apply for and effectively administer federal, state, local and other grants, which address the District's priorities and policy objectives and provide a positive cost benefit to the District, as determined by the Superintendent or his/her designee.

7. Financial Planning

The District shall develop a long-range financial plan that forecasts General Fund expenditures and revenues, which will include three years of history and five years of projections. The long-range financial plan will be updated and filed with the State of Ohio before every May 31st and October 31st. As part of the budget process, the Treasurer will advise the Board of potential long-range positive and negative trends along with an executive summary of those trends. The long-range financial plan should include an analysis of such factors as:

- State Revenue and Expenditure Impacts
- Legislative Issues Passed and Pending
- Real Estate Development Commercial and Residential
- Demographic Changes Effecting Student Population
- And Other Indicators Affecting Funding and Expenditures

8. General Obligation Debt Limits

In keeping with the policy of fiscal responsibility, the District will stay within the General Assemblies debt limitations of nine percent of its tax valuation, except where allowed by law.

9. Policy Annual Review

Each fiscal year, the District's Community Audit Advisory Committee (CAAC) will review/revise this policy and make recommendations to the Board of Education for adoption.

SECTION III

Cash Summary Report (all funds)
Disbursement Summary Report
Lebanon CSD Bank Reconciliation Report
Lebanon CSD Payroll Reconciliation Report
Lebanon CSD Investment Report
Lebanon CSD Interest Earnings Report



Full Account Code	Description	Initial Cash	MTD Received	FYTD Received	MTD Expended	FYTD Expended	Fund Balance	Encumbrance	Unencumbered Balance
001-0000	General Fund	\$ 23,839,589.55	\$ 13,869,802.85	\$ 49,603,841.76	\$ 5,906,754.79	\$ 47,523,763.04	\$ 25,919,668.27	\$ 3,100,143.88	\$ 22,819,524.39
002-0000	Bond Retirement Fund	9,766,977.68	13,602.09	2,579,216.13	0.00	3,893,951.05	8,452,242.76	463,800.00	7,988,442.76
003-9008	Lebanon Athletic Facilities Improvements	1,914,344.10	2,146.13	27,001.57	0.00	1,788,402.76	152,942.91	7,200.00	145,742.91
003-9099	Capital Projects Fund	2,742,281.79	5,931.38	794,841.45	20,213.47	2,294,720.17	1,242,403.07	380,036.87	862,366.20
004-9000	Building Fund	46,114.94	76.18	1,224.71	0.00	0.00	47,339.65	0.00	47,339.65
004-9001	Energy Conservation Fund	9,994.32	0.00	0.00	0.00	0.00	9,994.32	0.00	9,994.32
004-9002	2013 Building Fund LFI	324,393.01	0.00	0.00	0.00	0.00	324,393.01	0.00	324,393.01
004-9003	Building Fund/LFI Interest	(5,697.71)	522.88	8,498.08	0.00	0.00	2,800.37	0.00	2,800.37
006-0000	Cafeteria Fund	911,949.60	94,622.70	1,136,336.50	208,445.79	1,594,211.51	454,074.59	267,541.88	186,532.71
007-9003	Lebanon CSD Administration Scholarship Fund	1,553.73	126.83	443.09	0.00	0.00	1,996.82	0.00	1,996.82
007-9006	Dennis Barr Jeffery Memorial Scholarship Fund	122.31	0.43	4.10	0.00	0.00	126.41	0.00	126.41
007-9007	Audrey Aileen Kite Scholarship Fund	138,365.12	489.41	4,626.00	0.00	0.00	142,991.12	0.00	142,991.12
007-9009	Jarod Bennett Memorial Fund	607.20	2.15	20.30	0.00	0.00	627.50	0.00	627.50
007-9013	Donald L. Palmer Scholarship Fund	8,402.56	29.72	280.92	0.00	0.00	8,683.48	0.00	8,683.48
007-9016	Unclaimed Monies Fund	6,664.24	0.00	31,736.94	0.00	0.00	38,401.18	0.00	38,401.18
007-9017	Diversity and Achievement Scholarship	548.28	1.94	18.34	0.00	0.00	566.62	0.00	566.62
007-9019	Gloria Taylor Memorial Scholarship	12,009.75	42.48	401.53	0.00	0.00	12,411.28	0.00	12,411.28
007-9020	Misc. Scholarships	1,000.00	0.00	0.00	0.00	0.00	1,000.00	0.00	1,000.00
007-9021	LCS Board Scholarship Fund	0.00	1.73	504.85	0.00	0.00	504.85	0.00	504.85
007-9022	Pepsi Scholarship Fund	0.00	0.00	1,200.00	0.00	0.00	1,200.00	0.00	1,200.00
007-9100	Molly McCool Memorial Scholarship Fund	242.07	0.86	8.09	0.00	0.00	250.16	0.00	250.16
007-9101	Rosalee Satchell/Domino's Pizza Scholar. Fund	7,411.46	26.21	247.79	0.00	0.00	7,659.25	0.00	7,659.25
000-800	Louisa Jurey Wright Scholarship Fund	15,790.94	55.91	530.03	0.00	0.00	16,320.97	0.00	16,320.97
008-9001	Michael Rourke Scholarship Fund	3,642.34	12.90	122.26	0.00	0.00	3,764.60	0.00	3,764.60
008-9002	Friends of Academics Scholarship Fund	103,839.85	367.68	3,485.43	0.00	0.00	107,325.28	0.00	107,325.28
008-9004	Ron LeFeber Memorial Scholarship Fund	6,288.65	23.31	515.36	0.00	0.00	6,804.01	0.00	6,804.01
009-9004	LJHS USS Fund	28,802.79	867.53	38,299.92	1,409.40	32,907.54	34,195.17	2,404.04	31,791.13
009-9005	LHS USS Fund	230,998.12	8,406.17	174,938.13	7,893.86	168,947.20	236,989.05	98,007.35	138,981.70
009-9006	Bowman USS Fund	4,714.45	844.00	38,205.75	0.00	36,784.88	6,135.32	747.00	5,388.32
009-9007	Berry USS Fund	2,233.10	281.00	18,757.75	64.13	26,744.19	(5,753.34)	1,379.07	(7,132.41)
009-9008	Donovan USS Fund	11,890.78	979.40	26,991.79	37.58	11,965.17	26,917.40	1,699.86	25,217.54
009-9009	Art USS Fund	3.57	453.00	20,766.95	3,653.48	11,054.96	9,715.56	2,286.58	7,428.98

Full Account Code	Description	Initial Cash	MTD Received	FYTD Received	MTD Expended	FYTD Expended	Fund Balance	Encumbrance	Unencumbered Balance
009-9010	Math Grades 6-8 USS	\$ 372.55	\$ 30.00	\$ 3,090.75	\$ 0.00	\$ 0.00	\$ 3,463.30	\$ 0.00	\$ 3,463.30
009-9011	Virtual Learning Supplies	7,543.10	0.00	0.00	0.00	0.00	7,543.10	0.00	7,543.10
010-9000	Classroom Facilities Project State Share	(478,279.29)	0.00	799,320.00	0.00	377,092.33	(56,051.62)	290,052.93	(346,104.55)
010-9001	Classroom Facilities Project Local Share	(88,314.34)	0.00	377,092.33	0.00	0.00	288,777.99	160,691.25	128,086.74
010-9900	Classroom Facilities State Share/Interest	333,229.87	0.00	23.78	0.00	0.00	333,253.65	0.00	333,253.65
010-9901	Classroom Facilities Local Share/Interest	1,772,051.30	465.48	5,096.14	0.00	0.00	1,777,147.44	0.00	1,777,147.44
018-9000	LJHS Neediest Kids of All	515.46	0.00	0.00	0.00	398.72	116.74	1.28	115.46
018-9001	Bowman Neediest Kids of All	2.38	0.00	2,000.00	0.00	1,193.74	808.64	250.00	558.64
018-9002	LJHS Morning Market	6,607.20	79.00	908.00	41.43	518.77	6,996.43	545.88	6,450.55
018-9003	Donovan Neediest Kids of All	829.98	0.00	1,500.00	0.00	575.61	1,754.37	1,424.39	329.98
018-9005	Berry Neediest Kids of All	181.97	0.00	1,000.00	98.43	540.38	641.59	559.62	81.97
018-9007	LJHS Teachers' Lounge	1,406.87	0.00	61.68	180.54	430.45	1,038.10	161.60	876.50
018-9009	LHS Media Center Fund	932.90	18.00	237.00	0.00	0.00	1,169.90	0.00	1,169.90
018-9010	Transportation Dept's Lounge	432.81	0.00	81.43	0.00	0.00	514.24	0.00	514.24
018-9011	Donovan Media Center	8,582.83	6.00	287.55	0.00	223.09	8,647.29	561.76	8,085.53
018-9013	Bowman Media Center	11,832.08	106.25	478.25	0.00	0.00	12,310.33	0.00	12,310.33
018-9015	LJHS Building Fund	13,019.12	1,080.19	4,715.07	0.00	2,126.23	15,607.96	779.25	14,828.71
018-9016	Camp Joy (Berry)	11,488.75	0.00	0.00	0.00	11,488.75	0.00	0.00	0.00
018-9019	Donovan Building Fund	586.14	338.99	15,471.92	197.65	11,437.53	4,620.53	4,707.58	(87.05)
018-9021	Bowman Building Fund - Student	29,520.35	747.81	11,188.22	1,118.77	17,616.99	23,091.58	541.63	22,549.95
018-9023	Berry Building Fund	4,935.41	5,339.81	18,182.87	299.60	6,836.30	16,281.98	2,286.69	13,995.29
018-9024	LHS Building Fund	11,365.00	205.00	10,690.44	768.66	11,164.29	10,891.15	3,311.28	7,579.87
018-9025	LHS Bridges	2,084.11	0.00	2,315.00	0.00	1,117.24	3,281.87	0.00	3,281.87
018-9027	LJHS Media Center	265.55	0.00	188.00	0.00	0.00	453.55	0.00	453.55
018-9028	Berry Media Center	4,198.32	0.00	65.67	0.00	0.00	4,263.99	1,089.70	3,174.29
018-9029	Ticket Sales Fund	6.48	0.00	0.00	0.00	0.00	6.48	0.00	6.48
018-9031	LJHS - Washington DC Trip	2,830.27	80.00	5,405.00	0.00	1,845.90	6,389.37	0.00	6,389.37
018-9032	LJHS - Harmon Civic Trust Red Ticket Program	891.37	0.00	2,000.00	139.98	948.33	1,943.04	576.67	1,366.37
018-9033	Bowman Book Program Fund	4,050.66	0.00	0.00	0.00	0.00	4,050.66	0.00	4,050.66
018-9034	Warrior Assistance Fund	1,750.00	0.00	1,125.00	0.00	0.00	2,875.00	0.00	2,875.00
018-9035	Technology Repair Fund	10,220.80	345.75	4,034.70	0.00	1,885.00	12,370.50	0.00	12,370.50
019-9002	Making Middle Schools Work Grant	315.00	0.00	0.00	0.00	0.00	315.00	0.00	315.00
019-9003	Greater Cincy Foundation Grant Learning Links	5.06	0.00	0.00	0.00	5.06	0.00	0.00	0.00
019-9005	Greater Cincy Foundation Grant Learning Links	12.18	0.00	0.00	0.00	12.18	0.00	0.00	0.00
019-9006	Warren County Board of Dev	0.00	0.00	50,000.00	0.00	10,721.46	39,278.54	0.00	39,278.54

Full Account Code	Description	Initial Cash	MTD Received	FYTD Received	MTD Expended	FYTD Expended	Fund Balance	Encumbrance	Unencumbered Balance
	Disabilites Grant						,	,	
019-9008	Donovan Economics Program Fund	\$ 107.24	\$ 0.00	\$ 0.00	\$ 0.00	\$ 107.24	\$ 0.00	\$ 0.00	\$ 0.00
019-9013	Marth Holden Jennings Grant - McAndrews	4,811.25	0.00	0.00	0.00	0.00	4,811.25	0.00	4,811.25
019-9014	Morning Movers Grant	73.33	0.00	2,500.00	222.84	2,579.33	(6.00)	143.51	(149.51)
019-9016	FUSE Grant - Donovan	4,400.00	0.00	0.00	0.00	0.00	4,400.00	0.00	4,400.00
019-9020	LEARNING LINKS GRANT - SENSORY BREAKS LHS	12.21	0.00	0.00	0.00	12.21	0.00	0.00	0.00
019-9022	Hope Squad, Suicide Prevention Grant	283.39	0.00	0.00	0.00	0.00	283.39	0.00	283.39
019-9027	High Schools That Work Mini Grant - LJHS	625.03	0.00	0.00	0.00	0.00	625.03	0.00	625.03
019-9028	Learning Links Grant - Career Tech	1,296.00	0.00	0.00	0.00	0.00	1,296.00	0.00	1,296.00
019-9029	High Schools That Work Mini Grant - LHS	1,000.00	0.00	0.00	0.00	0.00	1,000.00	0.00	1,000.00
022-9000	Volleyball Tournament Fund	3,992.00	0.00	2,375.00	0.00	158.00	6,209.00	0.00	6,209.00
022-9001	Boys Soccer Tournament Fund	277.00	0.00	0.00	0.00	277.00	0.00	0.00	0.00
022-9002	Girls Soccer Tournament Fund	0.00	0.00	0.00	0.00	130.00	(130.00)	0.00	(130.00)
022-9004	Wrestling Tournament Fund	1,687.00	0.00	0.00	0.00	1,687.00	0.00	0.00	0.00
022-9006	Softball Tournament Fund	559.00	0.00	0.00	0.00	0.00	559.00	0.00	559.00
022-9007	Football Tournament Fund	3,280.00	0.00	7,538.00	0.00	3,280.00	7,538.00	0.00	7,538.00
022-9010	Boys Lacrosse Tournament Fund	517.00	0.00	0.00	0.00	517.00	0.00	0.00	0.00
034-0000	Classroom Facilities Maintenance .5 Mill	995,270.32	935.04	251,198.45	8,450.00	665,440.06	581,028.71	49,953.00	531,075.71
200-9000	Junior Council on World Affairs	1,339.06	0.00	0.00	0.00	0.00	1,339.06	0.00	1,339.06
200-9001	LHS Art & Portfolio Club	164.94	0.00	0.00	0.00	0.00	164.94	0.00	164.94
200-9003	LHS Drama Club	12,474.38	0.00	0.00	0.00	2,939.33	9,535.05	4,160.67	5,374.38
200-9004	LHS French Club	362.22	0.00	0.00	0.00	0.00	362.22	0.00	362.22
200-9005	LHS Spanish Club	748.08	0.00	0.00	0.00	0.00	748.08	0.00	748.08
200-9006	LHS FCCLA	6,107.33	0.00	5,000.00	0.00	762.51	10,344.82	2,007.49	8,337.33
200-9007	LHS FBLA	3,639.40	78.52	16,053.52	9,680.00	14,990.00	4,702.92	688.50	4,014.42
200-9008	LHS National Honor Society	4,236.49	0.00	1,627.00	0.00	1,165.34	4,698.15	371.15	4,327.00
200-9011	LHS Recording Club	646.89	0.00	0.00	0.00	0.00	646.89	0.00	646.89
200-9012	AFJROTC	6,215.06	25.00	1,075.00	99.06	4,086.10	3,203.96	521.66	2,682.30
200-9013	LJHS Student Council	8,833.40	0.00	0.00	(99.99)	107.09	8,726.31	142.91	8,583.40
200-9016	LHS Student Council	40,671.67	0.00	33,754.39	745.55	31,209.95	43,216.11	2,317.80	40,898.31
200-9017	LJHS Warrior Pride Yearbook	15,397.71	0.00	2,477.11	0.00	42.84	17,831.98	200.00	17,631.98
200-9025	Key Club	1,859.26	0.00	495.00	0.00	416.00	1,938.26	0.00	1,938.26
200-9027	LHS Outdoor Adventure Club	1,900.62	0.00	0.00	0.00	0.00	1,900.62	0.00	1,900.62
200-9029	LHS Yearbook	38,711.12	0.00	15,150.00	0.00	13,652.56	40,208.56	2,331.68	37,876.88
200-9030	LJHS Spear Club	1,486.77	0.00	0.00	0.00	0.00	1,486.77	300.00	1,186.77

Full Account Code	Description	Initial Cash	MTD Received	FYTD Received	MTD Expended	FYTD Expended	Fund Balance	Encumbrance	Unencumbered Balance
200-9032	LHS Ecology Club	\$ 393.22	\$ 0.00	\$ 0.00	\$ 0.00	\$ 0.00	\$ 393.22	\$ 0.00	\$ 393.22
200-9035	LJHS Drama Club	31,380.62	0.00	6,161.12	0.00	9,607.00	27,934.74	0.00	27,934.74
200-9037	LJHS Renaissance Academic Success	0.00	0.00	134.70	0.00	426.50	(291.80)	296.34	(588.14)
200-9038	LHS Intramurals	210.27	0.00	0.00	0.00	0.00	210.27	0.00	210.27
200-9040	Daylight Prom	2,596.77	0.00	0.00	0.00	0.00	2,596.77	0.00	2,596.77
200-9045	LJHS Science Club	536.85	0.00	0.00	0.00	0.00	536.85	0.00	536.85
200-9046	LHS Gender Sexuality Alliance (GSA)	887.10	0.00	0.00	0.00	0.00	887.10	0.00	887.10
200-9047	LJHS Builders' Club	22.50	0.00	0.00	0.00	0.00	22.50	0.00	22.50
200-9050	LJHS Pop Culture Club	247.86	0.00	0.00	0.00	0.00	247.86	0.00	247.86
200-9051	LHS Beverage Cart	414.04	243.00	558.00	68.72	125.67	846.37	474.33	372.04
200-9054	LHS Hope Squad	1,102.20	1,000.00	1,000.00	0.00	145.20	1,957.00	713.01	1,243.99
200-9055	LJHS WarZone	568.30	0.00	0.00	0.00	0.00	568.30	0.00	568.30
200-9056	LHS Class of 2024	3,671.82	0.00	0.00	0.00	0.00	3,671.82	2,300.00	1,371.82
200-9057	LHS Class of 2025	5,270.59	0.00	270.00	0.00	541.26	4,999.33	2,178.87	2,820.46
200-9058	Berry Student Council	422.40	0.00	0.00	0.00	0.00	422.40	0.00	422.40
200-9059	LHS Class of 2026	1,463.66	0.00	2,779.00	0.00	373.50	3,869.16	0.00	3,869.16
200-9060	LHS Maroon Makers	60.00	0.00	0.00	0.00	0.00	60.00	0.00	60.00
200-9061	LHS Class of 2027	873.75	0.00	790.00	0.00	577.70	1,086.05	0.00	1,086.05
200-9062	LHS Class of 2028	0.00	0.00	1,325.00	0.00	900.00	425.00	0.00	425.00
200-9063	LHS Business Academy	0.00	0.00	1,914.23	0.00	861.36	1,052.87	108.25	944.62
300-9401	Varsity Winter Guard	3,995.22	320.00	12,361.00	1,000.00	11,354.28	5,001.94	1,106.87	3,895.07
300-9402	Junior Varsity Winter Guard	2,740.57	600.00	6,200.00	0.00	3,969.43	4,971.14	936.24	4,034.90
300-9404	LHS Drumline	5,100.34	2,475.00	12,235.00	149.00	10,162.84	7,172.50	191.15	6,981.35
300-9406	Orchestra	5,327.68	0.00	14,131.00	0.00	3,301.58	16,157.10	6,928.71	9,228.39
300-9500	LHS Athletic Department	19,094.32	16,480.95	274,339.37	41,366.10	287,747.67	5,686.02	69,104.58	(63,418.56)
300-9505	LHS Captain's Council	419.16	0.00	0.00	0.00	0.00	419.16	0.00	419.16
300-9506	Boys Club Volleyball	6,757.67	0.00	160.00	0.00	0.00	6,917.67	2,635.56	4,282.11
300-9513	Indoor Track & Field	1,731.00	120.00	3,300.00	587.75	3,256.75	1,774.25	1,171.90	602.35
300-9514	LJHS Athletic Department	12,496.04	1,921.00	29,472.97	6,824.89	40,205.65	1,763.36	2,163.50	(400.14)
300-9515	LJHS Athletic Concessions	855.08	0.00	0.00	0.00	855.08	0.00	0.00	0.00
300-9516	LHS Dance Team	842.01	0.00	0.00	0.00	899.70	(57.69)	0.00	(57.69)
300-9517	LHS Warrior Stack	8,595.67	0.00	0.00	0.00	3,117.60	5,478.07	0.00	5,478.07
300-9993	LHS Baseball Team - Historical Society	7,549.70	3,277.25	9,730.62	0.00	7,218.75	10,061.57	0.00	10,061.57
401-9024	St. Francis Auxiliary Services FY24	73,633.15	0.00	0.00	25,235.70	54,638.19	18,994.96	2,306.70	16,688.26
401-9025	St. Francis Auxiliary Services FY25	0.00	80,789.91	162,934.24	5,836.86	42,642.06	120,292.18	0.00	120,292.18
401-9124	Lebanon United Methodist Kindergarten FY24	9,075.84	0.00	0.00	0.00	3,327.68	5,748.16	497.09	5,251.07

Full Account Code	Description	Initial Cash	MTD Received	FYTD Received	MTD Expended	FYTD Expended	Fund Balance	Encumbrance	Unencumbered Balance
401-9125	Lebanon United Methodist Kinder FY25	\$ 0.00	\$ 4,600.98	\$ 9,369.42	\$ 85.61	\$ 588.82	\$ 8,780.60	\$ 152.03	\$ 8,628.57
401-9224	Lebanon Christian Auxiliary Services FY24	102,373.44	0.00	0.00	754.16	56,322.12	46,051.32	5,314.09	40,737.23
401-9225	Lebanon Christian Auxiliary Services FY25	0.00	224,728.28	449,988.16	27,506.22	233,266.43	216,721.73	37.61	216,684.12
451-9024	FY 24 Network Subsidy	9,705.24	0.00	0.00	0.00	9,700.00	5.24	0.00	5.24
451-9025	FY 25 Network Subsidy	0.00	0.00	5,000.00	0.00	8,833.00	(3,833.00)	0.00	(3,833.00)
467-9020	Student Wellness and Success Fund	93,976.81	0.00	0.00	6,280.80	68,802.81	25,174.00	0.00	25,174.00
499-9020	School Safety Grant	11,361.25	0.00	0.00	0.00	11,361.25	0.00	0.00	0.00
499-9025	School Safety Grant OH BWC FY 25	0.00	0.00	35,979.60	0.00	35,979.60	0.00	0.00	0.00
499-9124	Parent Mentor Grant FY 24	(15.42)	0.00	4,899.09	0.00	4,883.67	0.00	0.00	0.00
499-9125	Parent Mentor Grant FY 25	0.00	0.00	13,337.31	2,764.51	17,396.79	(4,059.48)	0.00	(4,059.48)
499-9224	Skills Trainer Project Grant FY24	(11,400.00)	0.00	11,400.00	0.00	0.00	0.00	0.00	0.00
499-9225	Skills Trainer Project Grant FY25	0.00	0.00	5,360.73	0.00	10,721.46	(5,360.73)	0.00	(5,360.73)
499-9424	OH Attorney General School_Law Enfor Technology Grant FY24	30,000.00	0.00	0.00	0.00	0.00	30,000.00	0.00	30,000.00
499-9524	OH Attorney General School Safety Grant FY24	22,744.69	0.00	0.00	0.00	22,744.69	0.00	0.00	0.00
507-9123	ESSER ARP Grant Funds (COVID) - FY23	0.00	0.00	74,402.61	0.00	74,402.61	0.00	0.00	0.00
516-9024	IDEA, PART B FY 24	(79,346.53)	0.00	241,135.69	0.00	235,462.52	(73,673.36)	0.00	(73,673.36)
516-9025	IDEA, PART B FY 25	0.00	0.00	0.00	104,675.94	620,348.99	(620,348.99)	298.72	(620,647.71)
536-9025	Title I Supplemental School Impr - Stimulus A	0.00	0.00	0.00	0.00	0.00	0.00	95,500.00	(95,500.00)
551-9024	Title III, LEP FY 24	(360.38)	0.00	1,873.85	0.00	1,513.47	0.00	0.00	0.00
551-9025	Title III, LEP FY 25	0.00	0.00	0.00	273.25	10,022.61	(10,022.61)	3,000.00	(13,022.61)
572-9024	TITLE I FY 24	(98,207.01)	0.00	243,777.11	0.00	175,727.21	(30,157.11)	1.40	(30,158.51)
572-9025	TITLE I FY 25	0.00	0.00	41,688.95	85,546.60	455,850.42	(414,161.47)	4,757.13	(418,918.60)
572-9125	Expanding Opportunities Grant FY25	0.00	0.00	0.00	0.00	42,141.87	(42,141.87)	6.86	(42,148.73)
584-9024	Title IV-A Student Support & Acad. Enrich.	(24,000.00)	0.00	31,609.53	0.00	7,609.53	0.00	0.00	0.00
584-9025	Title IV-A Student Support & Acad. Enrich.	0.00	0.00	0.00	9,000.00	10,311.69	(10,311.69)	17,900.00	(28,211.69)
587-9024	IDEA, Early Childhood Education FY 24	(1,788.55)	0.00	1,788.55	0.00	0.00	0.00	0.00	0.00
587-9025	IDEA, Early Childhood Education FY 25	0.00	0.00	0.00	0.00	30,661.66	(30,661.66)	0.00	(30,661.66)
590-9024	TITLE II-A FY 24	0.00	0.00	20,097.21	0.00	20,097.21	0.00	0.00	0.00
590-9025	TITLE II-A FY 25	0.00	0.00	41,688.95	0.00	41,688.95	0.00	0.00	0.00
599-9023	School Safety Grant OFCC FY23	88,776.44	0.00	0.00	0.00	88,776.44	0.00	0.00	0.00
Grand Total	-	\$	\$	\$	\$ 6,488,371.13	\$	\$	\$ 5,076,007.35	\$

Reporting Period: February 2025 (FY 2025)

Start Date: 2/1/2025 End Date: 2/28/2025

LEBANON CITY SCHOOL DISTRICT

Reference Number	Check Number Type	Date Na	ame Vendor #	Status Reconci	e Date Void Date Amount
51992	193614 ACCOUNTS_PAYA 2/6 BLE	6/2025 THE IMP GROUP I		RECONCILED 2/28/2025	\$ 5,000.00
51990	193575 ACCOUNTS_PAYA 2/6 BLE			RECONCILED 2/28/2025	160.14
51979	193561 ACCOUNTS_PAYA 2/6 BLE		IK 50555 R	RECONCILED 2/28/2025	450.00
51986	193583 ACCOUNTS_PAYA 2/6 BLE	6/2025 HERSHE CREAME COMPAN	RY	RECONCILED 2/28/2025	497.04
51977	193580 ACCOUNTS_PAYA 2/6 BLE		RMAN 803558 R	RECONCILED 2/28/2025	1,438.54
52015	193565 ACCOUNTS_PAYA 2/6 BLE			RECONCILED 2/28/2025	398.00
52016	193596 ACCOUNTS_PAYA 2/6 BLE	6/2025 OHIO CA	T 808222 R	RECONCILED 2/28/2025	27.52
52014	193609 ACCOUNTS_PAYA 2/6 BLE	6/2025 THE CHI HOME O CINCINN OHIO	F	RECONCILED 2/28/2025	7,539.00
52006	193610 ACCOUNTS_PAYA 2/6 BLE	6/2025 JEFF BU	RTON 810262 R	RECONCILED 2/28/2025	250.00
51970	193564 ACCOUNTS_PAYA 2/6 BLE	6/2025 GORDON SERVICE		RECONCILED 2/28/2025	11,314.56
51975	193585 ACCOUNTS_PAYA 2/6 BLE			RECONCILED 2/28/2025	65.00
52005	193619 ACCOUNTS_PAYA 2/6 BLE	6/2025 VESTIS SERVICE		RECONCILED 2/28/2025	46.97
52010	193622 ACCOUNTS_PAYA 2/6 BLE			RECONCILED 2/28/2025	15.00
51980	193601 ACCOUNTS_PAYA 2/6 BLE	6/2025 BULK BOOKST		RECONCILED 2/28/2025	608.60
52009	193567 ACCOUNTS_PAYA 2/6 BLE		Y OF 120492 R	RECONCILED 2/28/2025	975.00
51982	193589 ACCOUNTS_PAYA 2/6 BLE		806826 R	RECONCILED 2/28/2025	99.06
51967	193606 ACCOUNTS_PAYA 2/6 BLE		IOOL 809582 R	RECONCILED 2/28/2025	1,254.98
52011	193595 ACCOUNTS_PAYA 2/6 BLE		SON 808185 R	RECONCILED 2/28/2025	362.91
52001	193558 ACCOUNTS_PAYA 2/6 BLE		WING 30202 R	RECONCILED 2/28/2025	375.00
52007	193626 ACCOUNTS_PAYA 2/6 BLE		DESIGNS 810756 R	RECONCILED 2/28/2025	1,000.00
51983	193587 ACCOUNTS_PAYA 2/6 BLE	•	RA 806488 R	RECONCILED 2/28/2025	90.16
51968	193581 ACCOUNTS_PAYA 2/6	6/2025 W.R. HA	CKETT, 804035 R	RECONCILED 2/28/2025	5,728.30

Reporting Period: February 2025 (FY 2025)

Start Date: 2/1/2025 End Date: 2/28/2025

LEBANON CITY SCHOOL DISTRICT

Reference Number C	heck Number Type Date	Name	Vendor # Status	Reconcile Date Void	Date Amount
	BLE	INC.			
51985	193620 ACCOUNTS_PAYA 2/6/2025 BLE	ELIZABETH DEUER	810638 RECONCILED	2/28/2025	\$ 100.64
51989	193555 ACCOUNTS_PAYA 2/6/2025 BLE	BSN SPORTS , LLC	20920 RECONCILED	2/28/2025	3,535.73
52033	193623 ACCOUNTS_PAYA 2/6/2025 BLE	WELLMAN COUNSTRUCTIO N CO., INC	810704 RECONCILED	2/28/2025	12,350.00
52032	193597 ACCOUNTS_PAYA 2/6/2025 BLE	HOLTKAMP; MAGGIE	808338 RECONCILED	2/28/2025	57.74
52024	193607 ACCOUNTS_PAYA 2/6/2025 BLE	HADDIX; GINGER	809701 RECONCILED	2/28/2025	14.25
51965	193599 ACCOUNTS_PAYA 2/6/2025 BLE	O'REILLY AUTO PARTS	808521 RECONCILED	2/28/2025	177.36
52018	193604 ACCOUNTS_PAYA 2/6/2025 BLE	CINCINNATI CENTER FOR AUTISM	808734 RECONCILED	2/28/2025	17,772.72
52034	193594 ACCOUNTS_PAYA 2/6/2025 BLE	FLINT; AMY	808116 RECONCILED	2/28/2025	14.16
52012	193621 ACCOUNTS_PAYA 2/6/2025 BLE	G & J PEPSI-COLA BOTTLING	810647 RECONCILED	2/28/2025	738.20
52037	193600 ACCOUNTS_PAYA 2/6/2025 BLE	SCHOOLSIN	808547 RECONCILED	2/28/2025	7,863.47
52029	193563 ACCOUNTS_PAYA 2/6/2025 BLE	FLINN SCIENTIFIC, INC.	60300 RECONCILED	2/28/2025	1,350.00
52025	193574 ACCOUNTS_PAYA 2/6/2025 BLE	GREENE; CASEY	190500 RECONCILED	2/28/2025	69.04
51994	193590 ACCOUNTS_PAYA 2/6/2025 BLE	HESTER; SARAH	807427 RECONCILED	2/28/2025	48.48
51978	193615 ACCOUNTS_PAYA 2/6/2025 BLE	WATER WALKERS INC	810473 RECONCILED	2/28/2025	4,500.00
52004	193603 ACCOUNTS_PAYA 2/6/2025 BLE	SOUTHERN OHIO PIZZA INC	808724 RECONCILED	2/28/2025	1,845.98
51969	193566 ACCOUNTS_PAYA 2/6/2025 BLE	KOI AUTO PARTS	120430 RECONCILED	2/28/2025	389.05
52017	193556 ACCOUNTS_PAYA 2/6/2025 BLE	BROOKS; MARGARET JO	20992 RECONCILED	2/28/2025	61.09
52023	193557 ACCOUNTS_PAYA 2/6/2025 BLE	CDW GOVERNMENT INC.	30015 RECONCILED	2/28/2025	481.39
52003	193624 ACCOUNTS_PAYA 2/6/2025 BLE	ANDREW RENNER	810711 RECONCILED	2/28/2025	148.64
52028	193598 ACCOUNTS_PAYA 2/6/2025 BLE	DEBRA-KUEMPEL	808405 RECONCILED	2/28/2025	8,450.00
51974	193611 ACCOUNTS_PAYA 2/6/2025 BLE	SAUNDERS ENTERTAINMENT	810295 OUTSTANDING		1,200.00
51987	193571 ACCOUNTS_PAYA 2/6/2025 BLE	PRIEST; KATHLEEN	160659 RECONCILED	2/28/2025	68.26

Start Date: 2/1/2025 End Date: 2/28/2025

LEBANON CITY SCHOOL DISTRICT

Reference Number	Check Number Type	Date	Name	Vendo	r #	Status	Reconcile Date	Void Date	mount
51966	193591 ACCOUNTS_PAYA 2/ BLE	/6/2025 HA	UER MUSIC		807434 REC	ONCILED	2/28/2025		\$ 505.25
52013	193613 ACCOUNTS_PAYA 2/ BLE		OMAS R SON		810455 REC	ONCILED	2/28/2025		2,699.49
51996	193576 ACCOUNTS_PAYA 2/ BLE		PITAL ONE		220900 REC	ONCILED	2/28/2025		283.84
51971	193617 ACCOUNTS_PAYA 2/ BLE	/6/2025 AT	LANTIC FOODS		810578 REC	ONCILED	2/28/2025		2,617.85
51972	193579 ACCOUNTS_PAYA 2/ BLE		LVERT; HEIDI		801868 REC	ONCILED	2/28/2025		17.55
52031	193560 ACCOUNTS_PAYA 2/ BLE		E CITY OF BANON		30841 REC	ONCILED	2/28/2025		682.50
51997	193586 ACCOUNTS_PAYA 2/ BLE	6/2025 INT	ΓERSTATE LLING SERVICE		805667 REC	ONCILED	2/28/2025		1,171.48
52030	193568 ACCOUNTS_PAYA 2/ BLE	6/2025 LU	CID DATA RPORATION		121110 REC	ONCILED	2/28/2025		1,185.00
51973	193582 ACCOUNTS_PAYA 2/ BLE	6/2025 IBS	S OF OHIO /ER VALLEY		804243 REC	ONCILED	2/28/2025		881.70
51964	193602 ACCOUNTS_PAYA 2/ BLE	/6/2025 AM CA	IAZON PITAL RVICES		808695 REC	ONCILED	2/28/2025		4,941.13
52021	193616 ACCOUNTS_PAYA 2/ BLE	6/2025 BU	LL'S EYE ANDS, INC		810577 REC	ONCILED	2/28/2025		3,090.50
52019	193593 ACCOUNTS_PAYA 2/ BLE	/6/2025 PIT GL	TNEY BOWES OBAL JANCIAL		807881 REC	ONCILED	2/28/2025		217.86
51998	193584 ACCOUNTS_PAYA 2/ BLE	6/2025 RO	TELLO; ISHA		804961 REC	ONCILED	2/28/2025		21.96
51991	193572 ACCOUNTS_PAYA 2/ BLE	6/2025 RE	NAISSANCE ARNING INC.		180275 REC	ONCILED	2/28/2025		3,887.00
51976	193605 ACCOUNTS_PAYA 2/ BLE	6/2025 ALG	COR SUPPLY MPANY		809425 REC	ONCILED	2/28/2025		1,056.65
51999	193578 ACCOUNTS_PAYA 2/ BLE	6/2025 BU	SKIRK; ROBYN		610032 REC	ONCILED	2/28/2025		96.02
51981	193569 ACCOUNTS_PAYA 2/ BLE	76/2025 CO	NNER; LAURA		130074 OUT	STANDING			42.72
51988	193612 ACCOUNTS_PAYA 2/ BLE		NIFER OORHEAD		810334 OUT	STANDING			17.85
52002	193570 ACCOUNTS_PAYA 2/ BLE		LIED SUPPLY MPANY		130350 REC	ONCILED	2/28/2025		2,196.16
51995	193577 ACCOUNTS_PAYA 2/ BLE		ARREN UNTY		230194 REC	ONCILED	2/28/2025		1,125.00
52035	193562 ACCOUNTS_PAYA 2/ BLE	6/2025 FA	IRFIELD HIGH HOOL		60025 OUT	STANDING			275.00
52000	193573 ACCOUNTS_PAYA 2/ BLE		DALCH; JANIS		180840 REC	ONCILED	2/28/2025		46.24
52036	193625 ACCOUNTS_PAYA 2/	/6/2025 JAY	NE CHOATE	of 16	810741 OUT	STANDING			141.95

Reporting Period: February 2025 (FY 2025)

Start Date: 2/1/2025 End Date: 2/28/2025

LEBANON CITY SCHOOL DISTRICT

Reference Number	Check Number Type Date	Name	Vendor # Status	Reconcile Date Void Date	Amount
	BLE				
52026	193554 ACCOUNTS_PAYA 2/6/2025 BLE	BETHESDA HEALTHCARE INC.	20453 RECONCILED	2/28/2025	\$ 129.00
51993	193627 ACCOUNTS_PAYA 2/6/2025 BLE	KLEEM INC	810762 RECONCILED	2/28/2025	341.47
51984	193608 ACCOUNTS_PAYA 2/6/2025 BLE	ROBERT REYNOLDS	809929 RECONCILED	2/28/2025	58.26
52027	193618 ACCOUNTS_PAYA 2/6/2025 BLE	HUBERT COMPANY, LLC	810579 RECONCILED	2/28/2025	27,528.34
52020	193588 ACCOUNTS_PAYA 2/6/2025 BLE	GRALER; MARGO	806489 RECONCILED	2/28/2025	28.35
52022	193559 ACCOUNTS_PAYA 2/6/2025 BLE	CINTAS	30810 RECONCILED	2/28/2025	260.28
52008	193592 ACCOUNTS_PAYA 2/6/2025 BLE	BEST DRIVE LLC	807700 RECONCILED	2/28/2025	545.00
52094	193666 ACCOUNTS_PAYA 2/13/2025 BLE	CRAWFORD; TONI	804878 OUTSTANDING		265.73
52038	193869 ACCOUNTS_PAYA 2/13/2025 BLE	LEBANON CITIZENS	901035 OUTSTANDING		91.40
52071	193691 ACCOUNTS_PAYA 2/13/2025 BLE	ALCOR SUPPLY COMPANY	809425 RECONCILED	2/28/2025	2,856.30
52083	193687 ACCOUNTS_PAYA 2/13/2025 BLE	INTEGRATED SCHOOLHOUSE INC.	808835 RECONCILED	2/28/2025	25,000.00
52090	193667 ACCOUNTS_PAYA 2/13/2025 BLE		804945 RECONCILED	2/28/2025	1,030.32
52061	193693 ACCOUNTS_PAYA 2/13/2025 BLE		809760 RECONCILED	2/28/2025	754.16
52057	193636 ACCOUNTS_PAYA 2/13/2025 BLE	FLINN SCIENTIFIC, INC.	60300 RECONCILED	2/28/2025	227.91
52077	193685 ACCOUNTS_PAYA 2/13/2025 BLE		808737 RECONCILED	2/28/2025	8,435.62
52104	193652 ACCOUNTS_PAYA 2/13/2025 BLE	WALT LUTI TIRE INC.	230070 RECONCILED	2/28/2025	119.45
52115	193658 ACCOUNTS_PAYA 2/13/2025 BLE	J.W. PEPPER & SON INC.	802092 RECONCILED	2/28/2025	95.24
52045	193637 ACCOUNTS_PAYA 2/13/2025 BLE		70449 RECONCILED	2/28/2025	12,812.82
52076	193651 ACCOUNTS_PAYA 2/13/2025 BLE	CAPITAL ONE	220900 RECONCILED	2/28/2025	72.89
52065	193656 ACCOUNTS_PAYA 2/13/2025 BLE	PRO-ED INC.	801957 RECONCILED	2/28/2025	286.00
52049	193630 ACCOUNTS_PAYA 2/13/2025 BLE	DUKE ENERGY PAYMENT PROCESSING	30760 RECONCILED	2/28/2025	4,288.69
52098	193672 ACCOUNTS_PAYA 2/13/2025	VERIZON	806436 RECONCILED	2/28/2025	1,357.72

Reporting Period: February 2025 (FY 2025)

Start Date: 2/1/2025 End Date: 2/28/2025

LEBANON CITY SCHOOL DISTRICT

Reference Number	Check Number Type Date	Name	Vendor # Status	Reconcile Date Void Date	Amount
	BLE	WIRELESS			
52068	193680 ACCOUNTS_PAYA 2/13/2025 BLE	OHIO CAT	808222 RECONCILED	2/28/2025	\$ 1,490.82
52050	193645 ACCOUNTS_PAYA 2/13/2025 BLE	PHILLIPS SUPPLY CO.	160320 RECONCILED	2/28/2025	6,767.05
52043	193638 ACCOUNTS_PAYA 2/13/2025 BLE	HOME DEPOT CREDIT SERVICES	80907 RECONCILED	2/28/2025	151.81
52052	193640 ACCOUNTS_PAYA 2/13/2025 BLE	KROGER CO.	110545 RECONCILED	2/28/2025	340.43
52108	193661 ACCOUNTS_PAYA 2/13/2025 BLE	HEALTHCARE PROCESS	803575 RECONCILED	2/28/2025	6,750.00
52080	193642 ACCOUNTS_PAYA 2/13/2025 BLE	MODERN OFFICE METHODS	131480 RECONCILED	2/28/2025	7,321.37
52051	193696 ACCOUNTS_PAYA 2/13/2025 BLE	OHIO SCHOLAR TRANSPORT	809952 RECONCILED	2/28/2025	31,646.50
52114	193662 ACCOUNTS_PAYA 2/13/2025 BLE	EASTERN LANES / STEVE'S TROPHIES & AWARDS	803962 RECONCILED	2/28/2025	7,400.00
52103	193669 ACCOUNTS_PAYA 2/13/2025 BLE	RODGERS, JENNIFER	805436 OUTSTANDING		10.39
52084	193647 ACCOUNTS_PAYA 2/13/2025 BLE	SHAKER RUN GOLF CLUB	190700 RECONCILED	2/28/2025	4,083.60
52062	193644 ACCOUNTS_PAYA 2/13/2025 BLE	NORWOOD HARDWARE & SUPPLY CO.	140470 OUTSTANDING		120.00
52058	193631 ACCOUNTS_PAYA 2/13/2025 BLE	THE CITY OF LEBANON	30840 RECONCILED	2/28/2025	54,062.18
52069	193659 ACCOUNTS_PAYA 2/13/2025 BLE	DECKER EQUIPMENT	802906 RECONCILED	2/28/2025	188.63
52078	193701 ACCOUNTS_PAYA 2/13/2025 BLE	G & J PEPSI-COLA BOTTLING	810647 RECONCILED	2/28/2025	1,304.10
52079	193668 ACCOUNTS_PAYA 2/13/2025 BLE	NEW RICHMOND SCHOOL DISTRICT	805198 RECONCILED	2/28/2025	300.00
52063	193700 ACCOUNTS_PAYA 2/13/2025 BLE	BBC DISTRIBUTING LLC	810597 RECONCILED	2/28/2025	853.04
52042	193689 ACCOUNTS_PAYA 2/13/2025 BLE	REITER DAIRY	809091 RECONCILED	2/28/2025	8,377.01
52111	193648 ACCOUNTS_PAYA 2/13/2025 BLE	SILCO FIRE & SECURITY	191013 RECONCILED	2/28/2025	1,435.37
52040	193872 ACCOUNTS_PAYA 2/13/2025 BLE	LEBANON CITY SCHOOLS	901040 OUTSTANDING		264.00
52095	193639 ACCOUNTS_PAYA 2/13/2025 BLE	KLETZLY; BETH	110410 RECONCILED	2/28/2025	29.78
52041	193628 ACCOUNTS_PAYA 2/13/2025	CAROLINA	30187 RECONCILED	2/28/2025	235.70

Start Date: 2/1/2025 End Date: 2/28/2025

LEBANON CITY SCHOOL DISTRICT

Reference Number	Check Number Type Date	Name	Vendor # Status	Reconcile Date Void Date	Amount
	BLE	BIOLOGICAL SUPPLY CO.			
52039	193870 ACCOUNTS_PAYA 2/13/2025 BLE	LEBANON CITIZENS	901035 OUTSTANDING		\$ 263.12
52085	193686 ACCOUNTS_PAYA 2/13/2025 BLE	GOT-SPECIAL KIDS	808742 OUTSTANDING		66.99
52100	193650 ACCOUNTS_PAYA 2/13/2025 BLE	VERTICAL SYSTEMS ELEVATOR	220162 RECONCILED	2/28/2025	218.36
52107	193664 ACCOUNTS_PAYA 2/13/2025 BLE	AIRGAS USA LLC	804036 RECONCILED	2/28/2025	321.75
52099	193643 ACCOUNTS_PAYA 2/13/2025 BLE	SCANTRON CORPORATION	140041 RECONCILED	2/28/2025	105.80
52046	193683 ACCOUNTS_PAYA 2/13/2025 BLE	AMAZON CAPITAL SERVICES	808695 RECONCILED	2/28/2025	2,558.04
52070	193663 ACCOUNTS_PAYA 2/13/2025 BLE	W.R. HACKETT, INC.	804035 RECONCILED	2/28/2025	4,338.65
52102	193678 ACCOUNTS_PAYA 2/13/2025 BLE	A BOOK COMPANY, LLC	807922 RECONCILED	2/28/2025	1,548.92
52075	193679 ACCOUNTS_PAYA 2/13/2025 BLE	KOENIG EOUIPMENT	808194 RECONCILED	2/28/2025	177.36
52097	193655 ACCOUNTS_PAYA 2/13/2025 BLE	OSBA	610088 RECONCILED	2/28/2025	9,172.00
52106	193702 ACCOUNTS_PAYA 2/13/2025 BLE	NORDONIA CHORAL	810763 OUTSTANDING		200.00
52047	193695 ACCOUNTS_PAYA 2/13/2025 BLE	CINCINNATI OCCUPATIONAL THERAPY INSTITUTE	809884 RECONCILED	2/28/2025	722.50
52113	193677 ACCOUNTS_PAYA 2/13/2025 BLE	APPLIED BEHAVIORAL SERVICES	807737 RECONCILED	2/28/2025	6,272.36
52109	193697 ACCOUNTS_PAYA 2/13/2025 BLE	BRAIZLEE PRICE	810133 RECONCILED	2/28/2025	450.00
52064	193673 ACCOUNTS_PAYA 2/13/2025 BLE	FOLLETT HIGHER EDUCATION GROUP	807081 RECONCILED	2/28/2025	3,468.66
52096	193690 ACCOUNTS_PAYA 2/13/2025 BLE	AFFORDABLE LANGUAGE SERVICES	809194 RECONCILED	2/28/2025	80.35
52067	193674 ACCOUNTS_PAYA 2/13/2025 BLE	TIFFANY MARTIN	807350 OUTSTANDING		23.89
52056	193704 ACCOUNTS_PAYA 2/13/2025 BLE	DELAWARE CITY SCHOOLS	810779 RECONCILED	2/28/2025	120.00
52092	193676 ACCOUNTS_PAYA 2/13/2025 BLE	BEST DRIVE LLC	807700 RECONCILED	2/28/2025	3,015.95
52082	193684 ACCOUNTS_PAYA 2/13/2025	SOUTHERN OHIO	808724 RECONCILED	2/28/2025	1,017.00

Reporting Period: February 2025 (FY 2025)

Start Date: 2/1/2025 End Date: 2/28/2025

LEBANON CITY SCHOOL DISTRICT

Reference Number	Check Number Type Date	Name	Vendor # Status	Reconcile Date Void Date	Amount
	BLE	PIZZA INC			
52101	193698 ACCOUNTS_PAYA 2/13/2025 BLE	SCOTT BARNHIZER	810398 RECONCILED	2/28/2025	\$ 200.00
52117	193692 ACCOUNTS_PAYA 2/13/2025 BLE	WORLD FUEL SERVICES INC.	809664 RECONCILED	2/28/2025	21,909.11
52053	193660 ACCOUNTS_PAYA 2/13/2025 BLE	KLOSTERMAN BAKING COMPANY	803558 RECONCILED	2/28/2025	1,048.44
52054	193653 ACCOUNTS_PAYA 2/13/2025 BLE	TREASURER OF STATE	520037 RECONCILED	2/28/2025	10,225.40
52073	193634 ACCOUNTS_PAYA 2/13/2025 BLE	U.S. BANK	50555 RECONCILED	2/28/2025	605.95
52086	193699 ACCOUNTS_PAYA 2/13/2025 BLE	ALTAFIBER	810592 RECONCILED	2/28/2025	85.61
52074	193688 ACCOUNTS_PAYA 2/13/2025 BLE	DAVIS TEAM FUNDRAISING	808892 RECONCILED	2/28/2025	100.00
52112	193703 ACCOUNTS_PAYA 2/13/2025 BLE	CAMBRIDGE ATHLETIC DEPARTMENT	810778 RECONCILED	2/28/2025	200.00
52081	193633 ACCOUNTS_PAYA 2/13/2025 BLE	CULLIGAN OF FAIRBORN	31760 RECONCILED	2/28/2025	74.46
52089	193646 ACCOUNTS_PAYA 2/13/2025 BLE	SCHOLASTIC MAGAZINES	190326 RECONCILED	2/28/2025	64.13
52093	193654 ACCOUNTS_PAYA 2/13/2025 BLE	WILSON; ROBERT	560286 RECONCILED	2/28/2025	460.00
52088	193694 ACCOUNTS_PAYA 2/13/2025 BLE	PRODIGY BUILDING SOLUTIONS LLC	809773 RECONCILED	2/28/2025	712.70
52091	193671 ACCOUNTS_PAYA 2/13/2025 BLE	K.E. ROSE COMPANY	805944 RECONCILED	2/28/2025	3,500.00
52060	193635 ACCOUNTS_PAYA 2/13/2025 BLE	ENNIS BRITTON CO, LPA	50660 RECONCILED	2/28/2025	4,688.00
52116	193682 ACCOUNTS_PAYA 2/13/2025 BLE	COMMERCIAL PARTS & SERVICE	808635 RECONCILED	2/28/2025	74.00
52044	193629 ACCOUNTS_PAYA 2/13/2025 BLE	CEDARVILLE UNIVERSITY	30293 OUTSTANDING		196.85
52087	193665 ACCOUNTS_PAYA 2/13/2025 BLE	GRAINGER	804685 RECONCILED	2/28/2025	114.20
52059	193641 ACCOUNTS_PAYA 2/13/2025 BLE	MINUTEMAN PRESS	131320 RECONCILED	2/28/2025	177.37
52105	193632 ACCOUNTS_PAYA 2/13/2025 BLE	THE CITY OF LEBANON	30841 RECONCILED	2/28/2025	780.00
52072	193675 ACCOUNTS_PAYA 2/13/2025 BLE	KENDRICK, LORA	807395 OUTSTANDING		146.82
52055	193649 ACCOUNTS_PAYA 2/13/2025 BLE	TROPHY AWARDS	200559 RECONCILED	2/28/2025	1,197.00
52048	193670 ACCOUNTS_PAYA 2/13/2025	INTERSTATE	805667 RECONCILED	2/28/2025	3,806.62

Reporting Period: February 2025 (FY 2025)

Start Date: 2/1/2025 End Date: 2/28/2025

LEBANON CITY SCHOOL DISTRICT

Reference Number Chec	ck Number Type Date	Name	Vendor # Status	Reconcile Date Void Date	Amount
	BLE	BILLING SERVICE INC			
52110	193657 ACCOUNTS_PAYA 2/13/2025 BLE	LHS AFTER-PROM COMMITTEE	802013 OUTSTANDING		\$ 115.00
52066	193681 ACCOUNTS_PAYA 2/13/2025 BLE	O'REILLY AUTO PARTS	808521 RECONCILED	2/28/2025	146.09
52119	193705 ACCOUNTS_PAYA 2/14/2025 BLE	CITY OF LEBANON	810780 RECONCILED	2/28/2025	55.10
52120	193706 ACCOUNTS_PAYA 2/18/2025 BLE	TREASURER, OMEA DISTRICT 13	803413 OUTSTANDING		54.00
52137	193777 ACCOUNTS_PAYA 2/21/2025 BLE	KOENIG EQUIPMENT	808194 RECONCILED	2/28/2025	21.70
52124	193714 ACCOUNTS_PAYA 2/21/2025 BLE	CHAMBERLIN: PAULA	30470 RECONCILED	2/28/2025	18.12
52144	193726 ACCOUNTS_PAYA 2/21/2025 BLE	HAMILTON COUNTY ESC	80138 RECONCILED	2/28/2025	70.00
52218	193744 ACCOUNTS_PAYA 2/21/2025 BLE	VERTICAL SYSTEMS ELEVATOR	220162 RECONCILED	2/28/2025	322.35
52152	193813 ACCOUNTS_PAYA 2/21/2025 BLE	WEX INC	810745 VOID	2/21/2025	1,270.32
52159	193783 ACCOUNTS_PAYA 2/21/2025 BLE	ERVIN EDUCATIONAL CONSULTING	808558 OUTSTANDING		3,000.00
52145	193734 ACCOUNTS_PAYA 2/21/2025 BLE	SWANK MOVIE LICENSING USA	131457 RECONCILED	2/28/2025	530.00
52199	193780 ACCOUNTS_PAYA 2/21/2025 BLE	HEADLINES SPORTSWEAR	808408 RECONCILED	2/28/2025	3,900.00
52189	193799 ACCOUNTS_PAYA 2/21/2025 BLE	OFFICE 360	810289 RECONCILED	2/28/2025	38.14
52229	193786 ACCOUNTS_PAYA 2/21/2025 BLE	ESTEPP; KRISTINE	808718 RECONCILED	2/28/2025	100.00
52169	193806 ACCOUNTS_PAYA 2/21/2025 BLE	AUDREY McCLURE	810654 RECONCILED	2/28/2025	41.68
52201	193766 ACCOUNTS_PAYA 2/21/2025 BLE	FRANK; ANNA	806490 OUTSTANDING		48.58
52220	193791 ACCOUNTS_PAYA 2/21/2025 BLE	KEITH PANTLING	809109 OUTSTANDING		336.20
52146	193858 ACCOUNTS_PAYA 2/21/2025 BLE	HOMETOWN TICKETING, INC	810521 OUTSTANDING		361.98
52191	193790 ACCOUNTS_PAYA 2/21/2025 BLE	Buchert; Jamie	808958 RECONCILED	2/28/2025	15.96
52205	193715 ACCOUNTS_PAYA 2/21/2025 BLE	CINCINNATI ZOO	30800 OUTSTANDING		245.00
52171	193740 ACCOUNTS_PAYA 2/21/2025 BLE	STERLING PAPER COMPANY	191837 RECONCILED	2/28/2025	2,952.00
52136	193752 ACCOUNTS_PAYA 2/21/2025	FRANZ; CLIFTON	802828 OUTSTANDING		47.82

Start Date: 2/1/2025 End Date: 2/28/2025

LEBANON CITY SCHOOL DISTRICT

Amount	Reconcile Date Void Date	Vendor # Status	Name	eck Number Type Date	ference Number Che
				BLE	
\$ 650.50		70395 OUTSTANDING	GOODHEART- WILCOX PUBLISHING CO	193724 ACCOUNTS_PAYA 2/21/2025 BLE	52148
375.00	2/28/2025	200392 RECONCILED	TOWNE PEST CONTROL	193743 ACCOUNTS_PAYA 2/21/2025 BLE	52230
1,460.00	2/28/2025	191920 RECONCILED	STOERMER- ANDERSON INC	193742 ACCOUNTS_PAYA 2/21/2025 BLE	52202
7,070.00	2/28/2025	807459 RECONCILED	GRIFFIN SPORTS EQUIPMENT, LLC	193771 ACCOUNTS_PAYA 2/21/2025 BLE	52182
3,620.00	2/28/2025	810563 RECONCILED	SHARED RESOURCE CENTER	193801 ACCOUNTS_PAYA 2/21/2025 BLE	52180
2,096.36	2/28/2025	50180 RECONCILED	EDGEWOOD CITY SCHOOLS	193722 ACCOUNTS_PAYA 2/21/2025 BLE	52184
1,245.01	2/28/2025	131320 RECONCILED	MINUTEMAN PRESS	193733 ACCOUNTS_PAYA 2/21/2025 BLE	52142
968.00	2/28/2025	20453 RECONCILED	BETHESDA HEALTHCARE INC.	193708 ACCOUNTS_PAYA 2/21/2025 BLE	52207
671.10	2/28/2025	805532 RECONCILED	MITCHELL'S PLUMBING INC.	193763 ACCOUNTS_PAYA 2/21/2025 BLE	52221
31.21		810054 OUTSTANDING	HEATHER FRANKS	193798 ACCOUNTS_PAYA 2/21/2025 BLE	52170
166.00	2/28/2025	610032 RECONCILED	BUSKIRK; ROBYN	193747 ACCOUNTS_PAYA 2/21/2025 BLE	52211
1,017.00		808724 OUTSTANDING	SOUTHERN OHIO PIZZA INC	193787 ACCOUNTS_PAYA 2/21/2025 BLE	52156
5,955.56		180414 OUTSTANDING	RIDDELL	193738 ACCOUNTS_PAYA 2/21/2025 BLE	52219
1,103.85		810647 OUTSTANDING	G & J PEPSI-COLA BOTTLING	193805 ACCOUNTS_PAYA 2/21/2025 BLE	52167
5,744.31	2/28/2025	40323 RECONCILED	DELL MARKETING L.P.	193721 ACCOUNTS_PAYA 2/21/2025 BLE	52158
42.22	2/28/2025	807511 RECONCILED	BRENNAN, CHRIS	193772 ACCOUNTS_PAYA 2/21/2025 BLE	52192
809.08		901040 OUTSTANDING	LEBANON CITY SCHOOLS	193871 ACCOUNTS_PAYA 2/21/2025 BLE	52194
159.38		30015 OUTSTANDING	CDW GOVERNMENT INC.	193712 ACCOUNTS_PAYA 2/21/2025 BLE	52175
484,450.67	2/28/2025	230196 RECONCILED	WARREN COUNTY ESC	193746 ACCOUNTS_PAYA 2/21/2025 BLE	52123
820.38	2/28/2025	110442 RECONCILED	KOCH REFRIGERATION CO.	193729 ACCOUNTS_PAYA 2/21/2025 BLE	52208
59,375.00		804648 OUTSTANDING	BUTLER CO. ESC	193760 ACCOUNTS_PAYA 2/21/2025 BLE	52215

Start Date: 2/1/2025 End Date: 2/28/2025

LEBANON CITY SCHOOL DISTRICT

Reference Number	Check Number Type	Date Name	Vendor # Status	Reconcile Date Void Date	Amount
52225	193814 ACCOUNTS_PAYA 2/21/ BLE	2025 SCHOOL HOUSE SUPPLIES CORP	810770 RECONCILED	2/28/2025	\$ 238.80
52176	193800 ACCOUNTS_PAYA 2/21/ BLE		810558 RECONCILED	2/28/2025	2,079.36
52147	193751 ACCOUNTS_PAYA 2/21/ BLE	2025 Ace Hardware W.C.	802545 OUTSTANDING		101.78
52186	193719 ACCOUNTS_PAYA 2/21/ BLE	2025 CULLIGAN OF FAIRBORN	31760 RECONCILED	2/28/2025	85.10
52195	193769 ACCOUNTS_PAYA 2/21/ BLE	2025 FIRST ADVANTAGE TAX	807093 RECONCILED	2/28/2025	240.00
52151	193728 ACCOUNTS_PAYA 2/21/ BLE	2025 KLETZLY; BETH	110410 OUTSTANDING		118.63
52140	193757 ACCOUNTS_PAYA 2/21/ BLE	W.R. HACKETT, INC.	804035 RECONCILED	2/28/2025	4,017.35
52135	193770 ACCOUNTS_PAYA 2/21/ BLE	2025 MCHALE, ERYN	807451 RECONCILED	2/28/2025	40.72
52213	193774 ACCOUNTS_PAYA 2/21/ BLE	2025 APPLIED BEHAVIORAL SERVICES	807737 RECONCILED	2/28/2025	12,544.72
52222	193756 ACCOUNTS_PAYA 2/21/ BLE	2025 JS LANGUAGES LLC	803721 OUTSTANDING		613.14
52138	193731 ACCOUNTS_PAYA 2/21/ BLE	2025 KROGER CO.	110545 RECONCILED	2/28/2025	510.05
52153	193802 ACCOUNTS_PAYA 2/21/ BLE	2025 BULL'S EYE BRANDS, INC	810577 RECONCILED	2/28/2025	3,139.55
52163	193759 ACCOUNTS_PAYA 2/21/ BLE	2025 PETROCHOICE OHIO	804199 OUTSTANDING		175.78
52161	193741 ACCOUNTS_PAYA 2/21/ BLE	CO.	191859 OUTSTANDING		734.90
52129	193725 ACCOUNTS_PAYA 2/21/ BLE	2025 GORDON FOOD SERVICE	70449 RECONCILED	2/28/2025	11,312.02
52133	193880 ACCOUNTS_PAYA 2/21/ BLE	2025 CANTALOUPE INC	905720 OUTSTANDING		60.50
52233	193709 ACCOUNTS_PAYA 2/21/ BLE	2025 BLICK ART MATERIALS	20520 OUTSTANDING		3,653.48
52198	193782 ACCOUNTS_PAYA 2/21/ BLE	2025 O'REILLY AUTO PARTS	808521 OUTSTANDING		126.98
52227	193730 ACCOUNTS_PAYA 2/21/ BLE	2025 KREPS; KRYS	110543 RECONCILED	2/28/2025	98.34
52155	193754 ACCOUNTS_PAYA 2/21/ BLE	2025 KLOSTERMAN BAKING COMPANY	803558 RECONCILED	2/28/2025	726.21
52196	193720 ACCOUNTS_PAYA 2/21/ BLE	2025 DK TROPHY	40012 OUTSTANDING		264.00
52193	193807 ACCOUNTS_PAYA 2/21/ BLE	2025 OTTERBEIN STAFFING AGENCY	810666 RECONCILED	2/28/2025	8,412.00
52216	193767 ACCOUNTS_PAYA 2/21/	2025 HODGES;	806523 RECONCILED	2/28/2025	54.74

Start Date: 2/1/2025 End Date: 2/28/2025

LEBANON CITY SCHOOL DISTRICT

Reference Number	Check Number Type Date	Name	Vendor # Status	Reconcile Date Void Date	Amount
	BLE	KRISTEN			
52200	193797 ACCOUNTS_PAYA 2/21/2025 BLE	KING; CAELAN	809949 RECONCILED	2/28/2025	\$ 103.27
52128	193796 ACCOUNTS_PAYA 2/21/2025 BLE	JESSE SLUSHER	809906 RECONCILED	2/28/2025	6,475.00
52185	193788 ACCOUNTS_PAYA 2/21/2025 BLE	LITERACY RESOURCES LLC	808891 OUTSTANDING		115.30
52232	193764 ACCOUNTS_PAYA 2/21/2025 BLE	MAXIM HEALTHCARE	805953 RECONCILED	2/28/2025	2,240.00
52141	193716 ACCOUNTS_PAYA 2/21/2025 BLE	CINTAS	30810 RECONCILED	2/28/2025	260.28
52149	193784 ACCOUNTS_PAYA 2/21/2025 BLE	COMMERCIAL PARTS & SERVICE	808635 RECONCILED	2/28/2025	43.12
52231	193713 ACCOUNTS_PAYA 2/21/2025 BLE	CAROLINA BIOLOGICAL SUPPLY CO.	30187 RECONCILED	2/28/2025	868.85
52173	193793 ACCOUNTS_PAYA 2/21/2025 BLE	SCHOOL SPECIALTY LLC	809420 OUTSTANDING		514.70
52204	193753 ACCOUNTS_PAYA 2/21/2025 BLE	SWEETWATER SOUND INC.	802952 RECONCILED	2/28/2025	299.00
52160	193776 ACCOUNTS_PAYA 2/21/2025 BLE	A WIRED FAMILY	808021 RECONCILED	2/28/2025	1,300.00
52165	193775 ACCOUNTS_PAYA 2/21/2025 BLE	MANSFIELD OIL COMPANY	807959 RECONCILED	2/28/2025	22,875.38
52127	193761 ACCOUNTS_PAYA 2/21/2025 BLE	RUMPKE OF OHIO INC.	804873 RECONCILED	2/28/2025	543.45
52214	193815 ACCOUNTS_PAYA 2/21/2025 BLE	CIPTED CORP	810772 RECONCILED	2/28/2025	377.88
52178	193750 ACCOUNTS_PAYA 2/21/2025 BLE	SCHNEIDER ELECTRIC	802356 RECONCILED	2/28/2025	914.00
52209	193853 ACCOUNTS_PAYA 2/21/2025 BLE	LEBANON CITY SCHOOLS	800560 OUTSTANDING		1,398.54
52212	193768 ACCOUNTS_PAYA 2/21/2025 BLE	GIBSON; CHERIE	806928 RECONCILED	2/28/2025	182.10
52126	193727 ACCOUNTS_PAYA 2/21/2025 BLE	HOME DEPOT CREDIT SERVICES	80907 OUTSTANDING		252.75
52181	193718 ACCOUNTS_PAYA 2/21/2025 BLE	CREECH'S	31579 RECONCILED	2/28/2025	2,340.00
52162	193773 ACCOUNTS_PAYA 2/21/2025 BLE	BEST DRIVE LLC	807700 RECONCILED	2/28/2025	5,431.90
52190	193732 ACCOUNTS_PAYA 2/21/2025 BLE	KOI AUTO PARTS	120430 OUTSTANDING		166.58
52125	193745 ACCOUNTS_PAYA 2/21/2025 BLE	CAPITAL ONE	220900 RECONCILED	2/28/2025	896.43
52154	193794 ACCOUNTS_PAYA 2/21/2025 BLE	ALCOR SUPPLY COMPANY	809425 RECONCILED of 16	2/28/2025	653.20

Start Date: 2/1/2025 End Date: 2/28/2025

LEBANON CITY SCHOOL DISTRICT

Reference Number	Check Number Type	Date	Name	Vendor # Status	Reconcile Date Void Date	Amount
52132	193737 ACCOUNTS_PAYA 2 BLE	2/21/2025	PHILLIPS SUPPLY CO.	160320 VOID	2/25/2025	\$ 1,378.11
52234	193859 ACCOUNTS_PAYA 2 BLE	2/21/2025	WEX INC	810745 OUTSTANDING		1,270.32
52228	193812 ACCOUNTS_PAYA 2	2/21/2025	AMY CARPENTER	810736 OUTSTANDING		6.04
52188	BLE 193758 ACCOUNTS_PAYA 2	2/21/2025	SAFETY-KLEEN	804198 OUTSTANDING		398.38
52206	BLE 193717 ACCOUNTS_PAYA 2	2/21/2025	SYSTEMS INC. COUNTRYSIDE	31487 OUTSTANDING		2,487.60
52224	BLE 193749 ACCOUNTS_PAYA 2	2/21/2025	YMCA Lebanon Optimist	801894 RECONCILED	2/28/2025	125.00
52134	BLE 193792 ACCOUNTS_PAYA 2	2/21/2025	Club KING; JAKE	809399 RECONCILED	2/28/2025	360.00
52168	BLE 193803 ACCOUNTS_PAYA 2	2/21/2025	ATLANTIC FOODS	810578 RECONCILED	2/28/2025	952.05
52131	BLE 193723 ACCOUNTS_PAYA 2	2/21/2025	CORP U.S. BANK	50555 OUTSTANDING		587.75
52217	BLE 193795 ACCOUNTS_PAYA 2	2/21/2025	AMERICAN	809654 OUTSTANDING		278.00
=0.4.0.4	BLE		SCHOOL COUNSELOR		0.40.0.40.00.	
52164	193781 ACCOUNTS_PAYA 2 BLE	2/21/2025	CENGAGE LEARNING	808462 RECONCILED	2/28/2025	29.29
52157	193710 ACCOUNTS_PAYA 2	2/21/2025	INC/GALE BSN SPORTS ,	20920 OUTSTANDING		1,430.56
52183	BLE 193748 ACCOUNTS_PAYA 2	2/21/2025	LLC SPENCE: ANNA	676001 OUTSTANDING		71.57
52174	BLE 193735 ACCOUNTS_PAYA 2	2/21/2025	MARATOS MONTGOMERY	131520 RECONCILED	2/28/2025	45,894.19
52210	BLE 193707 ACCOUNTS_PAYA 2	2/21/2025	COUNTY APPLE INC.	10920 RECONCILED	2/28/2025	479.00
52197	BLE 193779 ACCOUNTS_PAYA 2	2/21/2025	DID YOU KNOW	808335 OUTSTANDING		9,000.00
52143	BLE 193778 ACCOUNTS_PAYA 2	2/21/2025	PUBLISHING INC OHIO CAT	808222 RECONCILED	2/28/2025	1,618.27
52203	BLE 193711 ACCOUNTS_PAYA 2	2/21/2025	BUTLER; SCOTT	21137 OUTSTANDING		504.96
52121	BLE 193789 ACCOUNTS_PAYA 2	2/21/2025	QBS LLC	808908 OUTSTANDING		3,196.00
52226	BLE 193739 ACCOUNTS_PAYA 2	2/21/2025	SCHOOL HEALTH	190388 RECONCILED	2/28/2025	57.72
52139	BLE 193804 ACCOUNTS_PAYA 2	2/21/2025	CORPORATION VALLEY JANITOR	810633 OUTSTANDING		2,041.32
52187	BLE 193811 ACCOUNTS_PAYA 2	2/21/2025	SUPPLY EDWARD SHANK	810731 OUTSTANDING		117.99
52150	BLE 193755 ACCOUNTS_PAYA 2 BLE	2/21/2025	TARR, LAUREN	803572 RECONCILED	2/28/2025	83.29
	<u> </u>		12	of 16	<u> </u>	

Start Date: 2/1/2025 End Date: 2/28/2025

LEBANON CITY SCHOOL DISTRICT

Reference Number	Check Number Type Da	e Name	Vendor # Status	Reconcile Date Void Date	Amount
52130	193765 ACCOUNTS_PAYA 2/21/202 BLE	5 VERIZON WIRELESS	806436 RECONCILED	2/28/2025	\$ 587.48
52177	193736 ACCOUNTS_PAYA 2/21/202 BLE		140470 OUTSTANDING		225.75
52179	193762 ACCOUNTS_PAYA 2/21/202 BLE		804945 RECONCILED	2/28/2025	1,110.24
52223	193810 ACCOUNTS_PAYA 2/21/202 BLE		810722 RECONCILED	2/28/2025	149.00
52172	193809 ACCOUNTS_PAYA 2/21/202 BLE		810709 RECONCILED	2/28/2025	335.00
52166	193808 ACCOUNTS_PAYA 2/21/202 BLE	5 EMILY WILLIAMS	810696 OUTSTANDING		34.30
52122	193785 ACCOUNTS_PAYA 2/21/202 BLE	5 AMAZON CAPITAL SERVICES	808695 RECONCILED	2/28/2025	4,630.62
52236	193816 ACCOUNTS_PAYA 2/24/202 BLE		810012 RECONCILED	2/28/2025	273.76
52245	193852 ACCOUNTS_PAYA 2/26/202 BLE		150150 OUTSTANDING		12,392.00
52241	193854 ACCOUNTS_PAYA 2/26/202 BLE	5 HOMETOWN TICKETING, INC	810521 OUTSTANDING		73.48
52238	193879 ACCOUNTS_PAYA 2/26/202 BLE		905720 OUTSTANDING		58.29
52249	193875 ACCOUNTS_PAYA 2/26/202 BLE		901055 OUTSTANDING		1,333.55
52252	193864 ACCOUNTS_PAYA 2/26/202 BLE		901030 OUTSTANDING		2,802.40
52242	193873 ACCOUNTS_PAYA 2/26/202 BLE		901041 OUTSTANDING		24,909.68
52240	193855 ACCOUNTS_PAYA 2/26/202 BLE	5 HOMETOWN TICKETING, INC	810521 OUTSTANDING		101.94
52250	193877 ACCOUNTS_PAYA 2/26/202 BLE	5 TUITION	901090 OUTSTANDING		38,919.20
52255	193865 ACCOUNTS_PAYA 2/26/202 BLE	5 SCHOOL EMPLOYEES RETIREMENT	901030 OUTSTANDING		76,677.00
52258	193876 ACCOUNTS_PAYA 2/26/202 BLE		901055 OUTSTANDING		1,333.56
52239	193856 ACCOUNTS_PAYA 2/26/202 BLE		810521 OUTSTANDING		24.46
52237	193857 ACCOUNTS_PAYA 2/26/202 BLE		810521 OUTSTANDING		26.64
52257	193878 ACCOUNTS_PAYA 2/26/202 BLE	•	901090 OUTSTANDING		41,616.55

Start Date: 2/1/2025 End Date: 2/28/2025

LEBANON CITY SCHOOL DISTRICT

Reference Number	Check Number Type	Date Name	Vendor # Status	Reconcile Date Void Date Amount
52254	193868 ACCOUNTS_PAYA 2/26/ BLE	2025 LEBANON CITIZENS	901035 OUTSTANDING	\$ 52.00
52248	193860 ACCOUNTS_PAYA 2/26/ BLE		901022 OUTSTANDING	15,647.96
52247	193866 ACCOUNTS_PAYA 2/26/ BLE		901030 OUTSTANDING	2,802.40
52253	193881 ACCOUNTS_PAYA 2/26/ BLE	2025 AMERICAN FIDELITY ASSURANCE CO	905721 OUTSTANDING	479.17
52256	193861 ACCOUNTS_PAYA 2/26/ BLE		901022 OUTSTANDING	183,410.00
52244	193867 ACCOUNTS_PAYA 2/26/ BLE	2025 SCHOOL EMPLOYEES RETIREMENT	901030 OUTSTANDING	76,677.00
52246	193874 ACCOUNTS_PAYA 2/26/ BLE		901041 OUTSTANDING	25,520.42
52251	193862 ACCOUNTS_PAYA 2/26/ BLE		901022 OUTSTANDING	15,647.96
52243	193863 ACCOUNTS_PAYA 2/26/ BLE		901022 OUTSTANDING	183,410.00
52289	193833 ACCOUNTS_PAYA 2/27/ BLE		805691 OUTSTANDING	75.00
52262	193821 ACCOUNTS_PAYA 2/27/ BLE	2025 PHILLIPS SUPPLY CO.	160320 OUTSTANDING	1,378.11
52269	193841 ACCOUNTS_PAYA 2/27/ BLE	2025 OHIO CAT	808222 OUTSTANDING	3,086.40
52290	193819 ACCOUNTS_PAYA 2/27/ BLE	2025 HAMILTON COUNTY ESC	80138 OUTSTANDING	70.00
52291	193822 ACCOUNTS_PAYA 2/27/ BLE	2025 SCHOOL HEALTH CORPORATION	190388 OUTSTANDING	525.66
52266	193817 ACCOUNTS_PAYA 2/27/ BLE	2025 BECKMAN ENVIRONMENTA L	20330 OUTSTANDING	266.20
52277	193845 ACCOUNTS_PAYA 2/27/ BLE	2025 IMPACTDS CONSULTING LLC	809257 OUTSTANDING	2,100.00
52271	193842 ACCOUNTS_PAYA 2/27/ BLE		808521 OUTSTANDING	322.58
52265	193832 ACCOUNTS_PAYA 2/27/ BLE		805667 OUTSTANDING	784.34
52284	193834 ACCOUNTS_PAYA 2/27/ BLE		806489 OUTSTANDING	46.97
52287	193828 ACCOUNTS_PAYA 2/27/ BLE	2025 WHITSEL, KARRIE	803072 OUTSTANDING	75.35
52286	193820 ACCOUNTS_PAYA 2/27/		131605 OUTSTANDING	195.00

Start Date: 2/1/2025 End Date: 2/28/2025

LEBANON CITY SCHOOL DISTRICT

Reference Number Check	k Number Type Date	Name	Vendor # Status	Reconcile Date Void Date	Amount
	BLE	ROBERT			
52282	193818 ACCOUNTS_PAYA 2/27/2025 BLE	GRALER; MARK	70530 OUTSTANDING		\$ 25.08
52268	193839 ACCOUNTS_PAYA 2/27/2025 BLE	HTG	807157 OUTSTANDING		4,931.66
52280	193826 ACCOUNTS_PAYA 2/27/2025 BLE	SCHNEIDER ELECTRIC	802356 OUTSTANDING		1,308.50
52276	193825 ACCOUNTS_PAYA 2/27/2025 BLE	SWANSON, JEFF	802165 OUTSTANDING		271.00
52285	193838 ACCOUNTS_PAYA 2/27/2025 BLE	CROCKETT; MICHELLE	807148 OUTSTANDING		175.00
52283	193837 ACCOUNTS_PAYA 2/27/2025 BLE	REBER, KIM	806648 OUTSTANDING		23.92
52288	193829 ACCOUNTS_PAYA 2/27/2025 BLE	FRIEND, DORI	803563 OUTSTANDING		8.32
52272	193847 ACCOUNTS_PAYA 2/27/2025 BLE	C.C. IMEX	810403 OUTSTANDING		1,438.00
52270	193823 ACCOUNTS_PAYA 2/27/2025 BLE	GREENE; CASEY	190500 RECONCILED	2/28/2025	195.29
52279	193840 ACCOUNTS_PAYA 2/27/2025 BLE	ROBERTSON, LORI	807882 OUTSTANDING		51.75
52263	193848 ACCOUNTS_PAYA 2/27/2025 BLE	T-MOBILE	810498 OUTSTANDING		3,345.30
52278	193824 ACCOUNTS_PAYA 2/27/2025 BLE	B&H PHOTO- VIDEO	802150 OUTSTANDING		674.25
52275	193835 ACCOUNTS_PAYA 2/27/2025 BLE	CUSTOM INK	806500 OUTSTANDING		1,982.37
52273	193827 ACCOUNTS_PAYA 2/27/2025 BLE	OHIO FBLA	802615 OUTSTANDING		9,680.00
52264	193831 ACCOUNTS_PAYA 2/27/2025 BLE	TEWART, KIMBERLY	805513 OUTSTANDING		148.32
52267	193844 ACCOUNTS_PAYA 2/27/2025 BLE	SOUTHERN OHIO PIZZA INC	808724 OUTSTANDING		540.00
52274	193846 ACCOUNTS_PAYA 2/27/2025 BLE	OFFICE 360	810289 OUTSTANDING		158.07
52261	193830 ACCOUNTS_PAYA 2/27/2025 BLE	RUMPKE OF OHIO INC.	804873 OUTSTANDING		32,219.88
52260	193836 ACCOUNTS_PAYA 2/27/2025 BLE	HODGES; KRISTEN	806523 OUTSTANDING		55.76
52281	193843 ACCOUNTS_PAYA 2/27/2025 BLE	AMAZON CAPITAL SERVICES	808695 OUTSTANDING		58.32
52259	193849 REFUND 2/27/2025	DEBORAH SIMPKINS	810776 OUTSTANDING		120.00
52293	193882 ACCOUNTS_PAYA 2/28/2025 BLE	SWOOSH Insurance Consortium	900005 OUTSTANDING		767,438.86

Start Date: 2/1/2025 End Date: 2/28/2025

LEBANON CITY SCHOOL DISTRICT

Reference Number	Check Number	Туре	Date	Name	Vendor #	Status	Reconcile Date	Void Date	Amount
52295	193886 ACCO BLE	OUNTS_PAYA	2/28/2025	REDTREE INVESTMENT GROUP	810514	OUTSTANDING			\$ 12.43
52292	193884 ACC0 BLE	OUNTS_PAYA	2/28/2025	RELIASTAR LIFE INSURANCE CO.	905715	OUTSTANDING			2,539.33
52294	193883 ACC BLE	OUNTS_PAYA	2/28/2025	METLIFE	900008	OUTSTANDING			38,322.33
52297	193885 ACCO BLE	OUNTS_PAYA	2/28/2025	DRAGONFLY ATHLETICS, LLC	810300	OUTSTANDING			4,939.00
52296	193887 ACCO BLE	OUNTS_PAYA	2/28/2025	REDTREE INVESTMENT GROUP	810514	OUTSTANDING			303.90
Grand Total									\$ 2,782,999.79

Lebanon City School District Bank Reconciliation February 28, 2025

BANK & INVESTMENT ACCOUNTS

LCNB Operating Account - Current Balance Change Funds	\$	12,008,836.98 60.00
Dragonfly - Ending Balance		16,131.50
STAR Ohio - General (33648)		1,522,411.61
STAR Ohio - Expendable Scholarships (68988)		175,257.49
STAR Ohio - Nonexpendable Scholarships (68979)		133,914.86
STAR Ohio - Construction Retainage (76921)		2,632.36
Red Tree/US Bank Investment Fund		2,436,744.67
Huntington - HCS Investment Fund 020103 (NetXInvestor)		17,440,170.61
Huntington ICS Demand Deposit Investment Fund - 0242		4,841,228.47
Huntington Economy Checking - 0242		1,525,877.52
TOTAL	\$	40,103,266.07
OUTSTANDING CHECKS		
O/S Checks - LCNB Operating		(193,906.30)
BANK ADJUSTMENTS		
Pay K-12 Fraudulent Deposits & Subsequent Chargebacks w/ fees		1,489.87
Interest to be Transferred to Operating Acct from LCNB Payroll Acct - Transferred 3/3/25		2.23
ADJUSTED BANK BALANCE	¢.	39,910,851.87
ADJUSTED BANK DIEBANOE	Ψ	53,710,602.07
BOOK BALANCE		
BOOK BALANCE		
Cash Summary Report - Fund Balance	\$	
		39,901,090.53
ADJUSTMENTS TO BOOK		39,901,090.53
ADJUSTMENTS TO BOOK Payroll item created in Febuary for January date		39,901,090.53 318.59
Payroll item created in Febuary for January date		
Payroll item created in Febuary for January date Wrestling Concessions Deposit that needs receipt		318.59
Payroll item created in Febuary for January date Wrestling Concessions Deposit that needs receipt Wrestling Concessions Deposit that needs receipt		318.59 590.25
Payroll item created in Febuary for January date Wrestling Concessions Deposit that needs receipt Wrestling Concessions Deposit that needs receipt Wrestling Concessions Deposit that needs receipt		318.59 590.25 1,471.45
Payroll item created in Febuary for January date Wrestling Concessions Deposit that needs receipt Wrestling Concessions Deposit that needs receipt Wrestling Concessions Deposit that needs receipt PaySchools deposit posted to USAS 3/1		318.59 590.25 1,471.45 250.00
Payroll item created in Febuary for January date Wrestling Concessions Deposit that needs receipt Wrestling Concessions Deposit that needs receipt Wrestling Concessions Deposit that needs receipt		318.59 590.25 1,471.45 250.00 1,834.30
Payroll item created in Febuary for January date Wrestling Concessions Deposit that needs receipt Wrestling Concessions Deposit that needs receipt Wrestling Concessions Deposit that needs receipt PaySchools deposit posted to USAS 3/1 PaySchools deposit posted to USAS 3/1		318.59 590.25 1,471.45 250.00 1,834.30 4,249.50
Payroll item created in Febuary for January date Wrestling Concessions Deposit that needs receipt Wrestling Concessions Deposit that needs receipt Wrestling Concessions Deposit that needs receipt PaySchools deposit posted to USAS 3/1 PaySchools deposit posted to USAS 3/1 PaySchools deposit posted to USAS 3/1	S	318.59 590.25 1,471.45 250.00 1,834.30 4,249.50 728.25
Payroll item created in Febuary for January date Wrestling Concessions Deposit that needs receipt Wrestling Concessions Deposit that needs receipt Wrestling Concessions Deposit that needs receipt PaySchools deposit posted to USAS 3/1	\$	318.59 590.25 1,471.45 250.00 1,834.30 4,249.50 728.25 319.00
Payroll item created in Febuary for January date Wrestling Concessions Deposit that needs receipt Wrestling Concessions Deposit that needs receipt Wrestling Concessions Deposit that needs receipt PaySchools deposit posted to USAS 3/1	\$	318.59 590.25 1,471.45 250.00 1,834.30 4,249.50 728.25 319.00

Lebanon City School District Payroll Reconciliation November 30, 2024

LCNB Payroll Account - Current Balance	36,220.38
Outstanding Checks	
O/S Checks - LCNB Payroll	(40,811.77)
Deposits in Transit	
Adjusted Bank Balance	(4,591.39)
Adjustments	
Interest for Current Month - To be transferred to Operating Account	(5.04)
Sept 24 Overbooked Sunlife	(236.75)
Sep 24 Overbooked Swoosh Dental (610)	(30.04)
Oct 24 Overbooked Sunlife	(42.05)
Oct 24 Kickback of payroll check transfer to operating (reissued via paper check) Wiesmann	(141.72)
10/18 Dental deduction for L.Christensen entered a negative	40.72
Nov Taulbee Accidental/Disability transferred in	(33.47)
11/20 Board Medicare under transferred from operating	24.05
11/20 Sun Life over paid	774.18
Nov Void Smith Fed	889.69
Nov Void Smith State	239.23
Nov Void Smith City	133.82
Nov Void Smith STRS	1,248.94 129.35
Nov Void Smith MED EE Nov Void Smith Med ER	129.35
Nov void Smith Med ER	129.33
Nov Void Bost Fed	347.25
Nov Void Bost State	74.84
Nov Void Bost City	51.36
Nov Void Bost STRS	479.33
Nov Void Bost Med EE Nov Void Bost Med ER	49.65 49.65
NOV VOID BOST WED EX	47.03
Nov Void Lamb Fed	1,736.33
Nov Void Lamb State	278.93
Nov Void Lamb City	149.68
Nov Void Lamb Strs	1,396.98
Nov Void Lamb Med EE	144.69
Nov Void Lamb Med ER	144.69
Nov SP Smith Fed	(230.49)
Nov SP Smith State	(97.45)
Nov SP Smith City	(66.91)
Nov SP Smith STRS	(624.47)

Nov SP Smith MED EE	(64.68)
Nov SP Smith MED ER	(64.68)
Nov SP Bost Fed	(96.22)
	, , ,
Nov SP Bost State	(26.02)
Nov SP Bost City	(22.88)
Nov SP Bost STRS	(213.51)
Nov SP Bost Med EE	(22.11)
Nov SP Bost Med ER	(22.11)
Nov SP Lamb Fed	(682.56)
Nov SP Lamb State	(115.84)
Nov SP Lamb City	(74.82)
Nov SP Lamb Strs	(698.28)
Nov SP Lamb Med EE	(72.32)
Nov SP Lamb Med ER	(72.32)
11/00 IV : I/G	(1(4.50)
11/20 Void/Special Pay Medicare ER difference transfer back to operating	(164.58)
Adjusted Balance	ce0.00

Reviewed By: Kauen From Date: 3/14/25

Lebanon City School District Payroll Reconciliation December 31, 2024

LCNB Payroll Account - Current Balance	76,579.98
Outstanding Checks	
O/S Checks - LCNB Payroll	(47,708.68)
Deposits in Transit	
Adjusted Bank Balance	28,871.30
Adjustments	
Interest for Current Month - To be transferred to Operating Account	(3.35)
Sept 24 Overbooked Sunlife	(236.75)
Oct 24 Overbooked Sunlife	(42.05)
Oct 24 Kickback of payroll check transfer to operating (reissued via paper check) Wiesmann	(141.72)
10/18 Dental deduction for L.Christensen entered a negative	40.72
Nov Taulbee Accidental/Disability transferred in	(33.47)
11/20 Board Medicare under transferred from operating	24.05
11/20 Sun Life over paid	774.18
11/20 Void/Special Pay Medicare ER difference	(164.58)
D 41/00 M : 1/0 : 1 D 1/4 ! ED 1/00 1 : 1	(164.58)
Dec. 11/20 Void/Special Pay Medicare ER difference underpaid Dec. Ohio taxes Variance	7.54
Dec paid half 457 total instead of full month	(3,395.00)
Dec paid half-ish 403B total instead of full month	(25,466.42)
Dec Sun Life paid more than report	122.71
Dec Taulbee Accidental/Disability transferred in	(33.47)
Dec Transfer Variance from 11/25 Medicare in error	(159.11)
Adjusted Balance	(0.00)

Reviewed By: Karen Ervin Date: 3/14/25

Lebanon City School District Payroll Reconciliation January 31, 2025

LCNB Payroll Account - Current Balance	40,945.59
Outstanding Checks	
O/S Checks - LCNB Payroll	(39,100.03)
Deposits in Transit	
Adjusted Bank Balance	1,845.56
Adjustments	
Interest for Current Month - To be transferred to Operating Account	(2.73)
Sept 24 Overbooked Sunlife	(236.75)
Oct 24 Overbooked Sunlife	(42.05)
Oct 24 Kickback of payroll check transfer to operating (reissued via paper check) Wiesmann 10/18 Dental deduction for L.Christensen entered a negative	(141.72) 40.72
Nov Taulbee Accidental/Disability transferred in	(33.47)
11/20 Board Medicare under transferred from operating 11/20 Sun Life over paid	24.05 774.18
11/20 Suit Ette over paid	
11/20 Void/Special Pay Medicare ER difference	(164.58)
Dec. 11/20 Void/Special Pay Medicare ER difference underpaid	(164.58)
Dec. Ohio taxes Variance	7.54 122.71
Dec Sun Life paid more than report Dec Taulbee Accidental/Disability transferred in	(33.47)
Dec Transfer Variance from 11/25 Medicare in error	(159.11)
Jan Overbooked SERS Employee	(187.87)
Jan Underbooked Child Support	0.12
Jan Underbooked Sunlife	212.59
Jan Medicare Transfer Variance (Transferred too much Related to Norma Duncan Void) Jan Fort Dearborn Life Booked but never cleared bank	(27.24) (3.55)
Jan Swoosh Insurance Dental booked but never cleared bank	(254.07)
Jan Taulbee Accidental/Disability transferred in	(33.47)
Jan IRS payment left bank but never booked	2.89
Jan IRS payment left bank but never booked	145.10
Jan Norma Duncan Voided PR to be transferred to operating	(1,458.56)
Jan Norma Duncan Voided Taxes to be transferred to operating (Excluding SERS EE Amount)	(232.24)

Adjusted Balance	(0.00)

Reviewed By: Karen Ervin Date: 3/14/25

Lebanon City School District Investment Report 2/28/2025

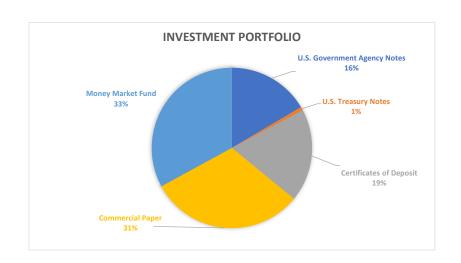
T		0.4	Coupon	Maturity	Purchase	Yield to	Days to	Market
Туре	Issuer	Cost	Rate	Date	Date	Maturity	Maturity	Value
U.S. GOVERNMENT AGENCY NOTES								
FHLM Note (3134GWZV1)	Red Tree Investments	95,000.00	0.65%	10/22/2025	10/23/2020	0.65%	236	91,901.96
FFCB Note (3133EPBJ3)	Red Tree Investments	99,568.00	4.38%	2/23/2026	2/23/2023	4.53%	360	100,081.52
FHLB Note (3130B2TM7)	Red Tree Investments	100,000.00	4.70%	9/10/2029	9/24/2024	4.70%	1,655	99,762.51
FHLB Note (3130B32S1)	Red Tree Investments	99,500.00	4.00%	10/2/2029	10/9/2024	4.11%	1,677	98,548.57
FHLB Note (3130ALKB9)	Red Tree Investments	90,000.00	1.00%	3/17/2026	3/17/2021	0.95%	382	87,296.15
FHLB Bond (3130ALRR7)	Huntington National Bank	1,000,000.00	1.00%	1/15/2026	10/28/2021	1.07%	321	963,350.00
FHLB Consolidated Bond (3130APJZ9)	Huntington National Bank	1,000,000.00	1.20%	10/28/2026	10/25/2021	1.31%	607	942,880.00
FHLB Consolidated Bond (3130APK38)	Huntington National Bank	1,000,000.00	0.88%	6/27/2025	10/22/2021	0.92%	119	979,910.00
FHLM Bond (3134HANE9)	Huntington National Bank	1,000,000.00	3.50%	9/26/2028	9/24/2024	3.63%	1,306	967,970.00
FHLM Bond (3134HAUF8)	Huntington National Bank	1,247,500.00	4.25%	10/23/2029	10/23/2029	4.31%	1,698	1,236,000.00
V.C. EDEACUDY NOTES								
U.S. TREASURY NOTES	D IT I	50.540.60	4.1307	7/21/2022	2/20/2021	4.000	1.240	00.002.12
US Treasury Note (91282CHQ7)	Red Tree Investments	79,540.62	4.13%	7/31/2028	3/28/2024	4.27%	1,249	80,003.12
US Treasury Note (9128285M8)	Red Tree Investments	117,923.44	3.13%	11/15/2028	10/3/2024	3.58%	1,356	115,725.00
US Treasury Note (91282CJR3)	Red Tree Investments	98,753.91	3.75%	12/31/2028	1/19/2024	4.03%	1,402	98,628.91
US Treasury Note (91282CJR3)	Red Tree Investments	99,531.25	3.75%	12/31/2028	8/12/2024	3.87%	1,402	98,628.91
US Treasury Note (91282CKD2)	Red Tree Investments	109,772.27 114,676.79	4.25% 4.50%	2/28/2029	11/19/2024	4.30%	1,461	110,575.78
US Treasury Note (91282CKT7)	Red Tree Investments			5/31/2029	5/31/2024	4.56%	1,553	116,882.23
US Treasury Note (91282CEV9) US Treasury Note (91282CLC3)	Red Tree Investments Red Tree Investments	112,641.60 99,366.83	3.25% 4.00%	6/30/2029 7/31/2029	8/30/2024 7/31/2024	3.72% 4.14%	1,583	110,916.60 99,578.12
•		109,604.69	3.63%		9/5/2024		1,614	107,808.59
US Treasury Note (91282CLK5) US Treasurer Note (91282CLN9)	Red Tree Investments Red Tree Investments	99,804.55	3.50%	8/31/2029 9/30/2029	9/30/2024	3.70% 3.54%	1,645 1,675	97,414.06
US Treasurer Note (91282CLR9)	Red Tree Investments	99,835.94	4.13%	10/31/2029	11/4/2024	4.16%	1,706	100,148.44
os freusurer from (512020Erco)	red free investments	77,033.71	1.1570	10/31/2029	11, 1, 2021	1.1070	1,700	100,110.11
CERTIFICATES OF DEPOSIT								
Certificate of Deposit (15131XFF9)	Red Tree Investments	99,900.00	4.50%	1/31/2025	1/31/2023	4.55%	(28)	99,944.30
Certificate of Deposit (856285TF8)	Red Tree Investments	247,132.00	1.60%	4/29/2025	4/29/2020	1.67%	60	245,067.20
Certificate of Deposit (02589AF31)	Huntington National Bank	250,000.00	5.00%	9/21/2026	9/15/2023	4.99%	570	253,432.50
Certificate of Deposit (254676AN9)	Huntington National Bank	250,000.00	5.00%	9/21/2026	9/15/2023	4.99%	570	253,432.50
Certificate of Deposit (66476QED6)	Huntington National Bank	250,000.00	5.20%	9/22/2025	9/15/2023	5.20%	206	251,575.00
Certificate of Deposit (8562853P4)	Huntington National Bank	250,000.00	5.25%	9/22/2025	9/15/2023	5.25%	206	251,672.50
Certificate of Deposit (87165H2V1)	Huntington National Bank	250,000.00	5.25%	9/22/2025	9/15/2023	5.25%	206	251,672.50
Money Market (ICS Acct)	Huntington National Bank	4,795,457.18	4.05%	2/28/2025	2/28/2025	4.05%	-	4,795,457.18
COMMERICAL PAPER								
Commercial Paper (06054NRH6)	Red Tree Investments	101,030.01	0.00%	4/17/2025	7/22/2024	5.26%	48	103,143.49
Commerical Paper (62479LST3)	Red Tree Investments	111,032.50	0.00%	5/27/2025	8/30/2024	4.76%	88	112,422.85
Commercial Paper (638783JTT7)	Red Tree Investments	111,429.25	0.00%	6/27/2025	9/30/2024	4.27%	119	111,997.35
Commercial Paper (17327AUE5)	Red Tree Investments	111,545.69	0.00%	7/14/2025	11/13/2024	4.59%	136	111,755.73
Commerical Paper (11070JTR1)	Huntington National Bank	1,241,141.67	0.00%	6/25/2025	10/21/2024	N/A	117	1,242,439.37
Commercial Paper (17277AQS9)	Huntington National Bank	1,614,009.69	0.00%	3/26/2025	8/13/2024	N/A	26	1,635,722.50
Commercial Paper (22533TNQ5)	Huntington National Bank	1,734,159.74	0.00%	1/24/2025	4/29/2024	N/A	(35)	1,787,316.03
Commerical Paper (45685QPJ2)	Huntington National Bank	1,140,776.70	0.00%	2/18/2025	7/17/2024	N/A	(10)	1,163,023.81
Commercial Paper (55607KNM4)	Huntington National Bank	1,089,541.48	0.00%	1/21/2025	5/20/2024	N/A	(38)	1,117,497.20

Commerical Paper (78O15CR95)	Huntington National Bank	1,253,347.62	0.00%	4/9/2025	7/12/2014	N/A	40	1,278,854.46
Commerical Paper (83368YNR4)	Huntington National Bank	2,217,383.97	0.00%	3/21/2025	6/27/2024	N/A	21	2,267,800.00
Commerical Paper (8923AON74)	Huntington National Bank	1,928,485.34	0.00%	1/7/2025	4/12/2024	N/A	(52)	1,990,163.36
MONEY MARKET FUND								
Money Market (USBMMF)	Red Tree Investments	8,893.69	4.51%	2/28/2025	2/28/2025	4.51%	-	8,893.69
Money Market	Star Ohio General Fund	11,261,604.99	4.86%	2/28/2025	2/28/2025	4.86%	-	11,261,604.99
Money Market	Star Ohio Expendable Trust Scholarships	172,995.08	4.86%	2/28/2025	2/28/2025	4.86%	-	172,995.08
Money Market	Star Ohio Nonexpendable Trust Scholarships	132,414.85	4.86%	2/28/2025	2/28/2025	4.86%	-	132,414.85
Money Market	Star Ohio Construction Retainage	2,602.87	4.86%	2/28/2025	2/28/2025	4.86%	-	2,602.87
Money Market (HCS-020103)	Huntington National Bank	17,205.42	4.20%	2/28/2025	2/28/2025	4.13%	-	17,205.42
Total Portfolio		\$37,515,110						\$37,624,117
Weighted Average Yield and Days to Maturit	у							

2/28/2025

TOTALS

U.S. Government Agency Notes
U.S. Treasury Notes
Certificates of Deposit
Commercial Paper
Money Market Fund
Money Market Fund
5,567,700.71
1,036,161.32
6,402,253.68
12,922,136.15
11,595,716.90
11,595,716.90
12,723,968.76



Lebanon City School District Interest Income for Month Ending February 28, 2025

Fund Name	Fund Number		Fund Balance	% of Total Fund Balance		Interest to be Allocated	Interest to Post		
General Fund	001	\$	25,877,956.08	68.42%	\$	60,960.63	\$	41,712.19	
Bond Retirement Fund	002	\$	8,438,640.67	22.31%	\$	60,960.63	\$	13,602.09	
Lebanon Athletics Facilities PI	003-9008	\$	152,696.78	0.40%	\$	60,960.63	\$	246.13	
Capital Projects Fund	003-9099	\$	1,240,403.69	3.28%	\$	60,960.63	\$	1,999.38	
Construction Fund	004-9000	\$	47,263.47	0.12%	\$	60,960.63	\$	76.18	
Food Service Fund	006	\$	453,413.74	1.20%	\$	60,960.63	\$	730.85	
Classroom Facilities Maint. Fund	034-0000	\$	580,093.67	1.53%	\$	60,960.63	\$	935.04	
St. Francis Fund	401-90xx	\$	139,062.99	0.37%	\$	60,960.63	\$	224.15	
LUMK Fund	401-91xx	\$	14,505.38	0.04%	\$	60,960.63	\$	23.38	
Lebanon Christian Fund	401-92xx	\$	262,350.17	0.69%	\$	60,960.63	\$	422.88	
Classroom Facilities LFI Share	004-9003	\$	324,393.01	0.86%	\$	60,960.63	\$	522.88	
Classroom Facilities Fund State Share	010-9900	\$	-	0.00%	\$	60,960.63	\$	-	
Classroom Facilities Fund Local Share	010-9901	\$	288,777.99	0.76%	\$	60,960.63	\$	465.48	
		\$	37,819,557.64	100.00%			\$	60,960.63	
								0.00	
Expendable Trust Accounts	_								
Administration Scholarship	007-9003	\$	1,989.99	1.14%	\$	601.76	\$	6.83	
Dennis Jeffery Scholarship	007-9006	\$	125.98	0.07%	\$	601.76	\$	0.43	
Audrey Aileen Kite Scholarship	007-9007	\$	142,501.71	81.33%	\$	601.76	\$	489.41	
Jarod Bennett Scholarship	007-9009	\$	625.35	0.36%	\$	601.76	\$	2.15	
Donald L. Palmer Scholarship	007-9013	\$	8,653.76	4.94%	\$	601.76	\$	29.72	
Diversity/Achievement Scholarship	007-9017	\$	564.68	0.32%	\$	601.76	\$	1.94	
Gloria Taylor Memorial Scholarship	007-9019	\$	12,368.80	7.06%	\$	601.76	\$	42.48	
LCS Board Scholarship Fund	007-9021	\$	503.12	0.29%	\$	601.76	\$	1.73	
Molly McCool Scholarship	007-9100	\$	249.30	0.14%	\$	601.76	\$	0.86	
Rosalee Satchell/Domino's Pizza Scholar	007-9101	\$	7,633.04	4.36%	\$	601.76	\$	26.21	
		\$	175,215.73	100.00%			\$	601.76	
Non-Expendable Trust Accounts								0.00	
Louisa Wright Scholarship	008-0000	\$	16,265.06	12.16%	\$	459.80	\$	55.91	
Michael Rourke Scholarship	008-9001	\$	3,751.70	2.80%	\$	459.80	\$	12.90	
Friends of Academics Scholarship	008-9002	\$	106,957.60	79.97%	\$	459.80	\$	367.68	
Ron Lefeber Scholarship	008-9004	\$	6,780.70	5.07%	\$	459.80	\$	23.31	
		\$	133,755.06	100.00%			\$	459.80	
			=======================================					0.00	
					Gra	and Total Interest	\$	62,022.19	